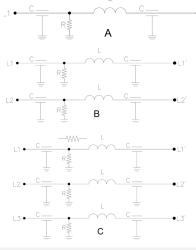


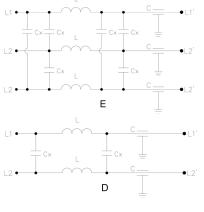
059 MRI ROOM AND SHIELDED ENCLOSURE FILTERS

FEATURES

- » Rated currents up to 50 A @ 60°C
- »
- » Sealed construction with removable shielded
- » Threaded conduit pipe for output connections
- » User manual and full hardware kit for easy
- » Plated steel case

ELECTRICAL SCHEMATIC





HOW TO ORDER



CIRCUIT SCHEMATICS A, B, C, D, OR E 1-LINE, 2= 2-LINE, 3=3-LINE

RATED CURRENT

059 = **FILTER SERIES** NOTE: USE ANY COMBINATION OF -X (AMPS) WITH ANY -Y RATINGS



RoHS

SPECIFICATIONS

50/60Hz 120/277 VAC LINE TO GROUN FROM -40 TO 85°C 25/100/21 SCREW (M5) >100 DB(5 MHZ TO 10 GHZ)	
*CONTACT FACTORY	
) <50 mA <5 mA	

HIPOT RATINGS

LINE TO GROUND

PER UL 1283

TYPICAL APPLICATIONS

- Shielded rooms and facilities
- \checkmark Shielded enclosures
- Secured communication areas
- \checkmark EMC test laboratories

Singel 3 | B-2550 Kontich | Belgium | Tel. +32 (0)3 458 30 33 info@alcom.be | www.alcom.be Rivium 1e straat 52 | 2909 LE Capelle aan den IJssel | The Netherlands Tel. +31 (0)10 288 25 00 | info@alcom.nl | www.alcom.nl



059 MRI ROOM AND SHIELDED ENCLOSURE FILTERS

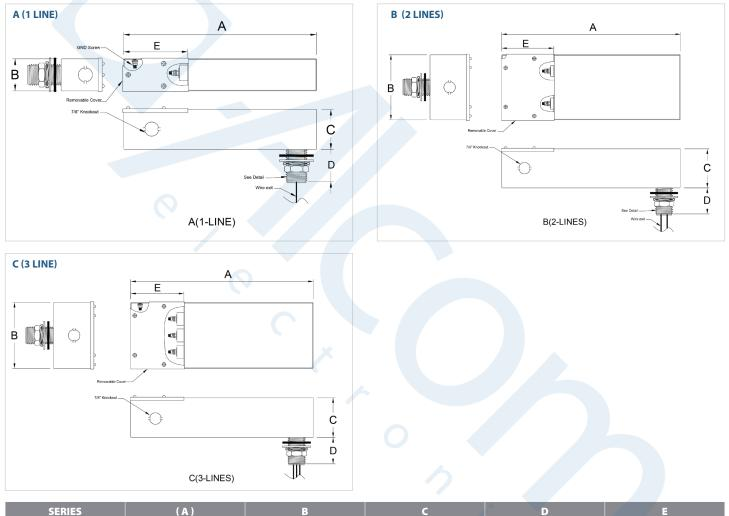
	RATED CURRENT,	TERMINA	AL OPTIONS	MAX.	DIMENSIONS'	′ (MM)
MODEL NO.	A @ 40° C	INPUT	OUTPUT	WIDTH	(LENGTH)	HEIGHT
059.00101.00-A	1	Knock-Out Shielded Screw Type-M5	NPT Threaded Pipe- wire exit	4.33" (110)	20.87" (530)	3.94" (100)
059.00102.00	1	Knock-Out Shielded Screw Type-M5	NPT Threaded Pipe- wire exit	4.33" (110)	20.87" (530)	3.94" (100)
059.00102.00-B	1	Knock-Out Shielded Screw Type-M5	NPT Threaded Pipe- wire exit	4.33" (110)	20.87" (530)	3.94" (100)
059.00103.00-C	1	Knock-Out Shielded Screw Type-M5	NPT Threaded Pipe- wire exit	4.33" (110)	20.87" (530)	3.94" (100)
059.00501.00-A	5	Knock-Out Shielded Screw Type-M5	NPT Threaded Pipe- wire exit	4.33" (110)	18.11″(460)	3.94" (100)
059.00502.00-B	5	Knock-Out Shielded Screw Type-M5	NPT Threaded Pipe- wire exit	4.33" (110)	18.11"(460)	3.94" (100)
059.00503.00-C	5	Knock-Out Shielded Screw Type-M5	NPT Threaded Pipe- wire exit	4.33" (110)	18.11"(460)	3.94" (100)
059.01001.00-A	10	Knock-Out Shielded Screw Type-M5	NPT Threaded Pipe- wire exit	4.33" (110)	18.11"(460)	3.94" (100)
059.01002.00	10	Knock-Out Shielded Screw Type-M5	NPT Threaded Pipe- wire exit	4.72" (120)	22.84" (580)	5.12" (130)
059.01002.00-B	10	Knock-Out Shielded Screw Type-M5	NPT Threaded Pipe- wire exit	4.72" (120)	22.84" (580)	5.12" (130)
059.01003.00-C	10	Knock-Out Shielded Screw Type-M5	NPT Threaded Pipe- wire exit	4.72" (120)	22.84" (580)	5.12" (130)
059.01501.00-A	15	Knock-Out Shielded Screw Type-M5	NPT Threaded Pipe- wire exit	4.72" (120)	22.84" (580)	5.12" (130)
059.01502.00-B	15	Knock-Out Shielded Screw Type-M5	NPT Threaded Pipe- wire exit	4.72" (120)	19.69″ (500)	5.12" (130)
059.01503.00-C	15	Knock-Out Shielded Screw Type-M5	NPT Threaded Pipe- wire exit	4.72" (120)	19.69" (500)	5.12" (130)
059.03001.00-A	30	Knock-Out Shielded Screw Type-M5	NPT Threaded Pipe- wire exit	4.72" (120)	19.69" (500)	5.12" (130)
059.03002.00-B	30	Knock-Out Shielded Screw Type-M5	NPT Threaded Pipe- wire exit	4.72" (120)	19.69" (500)	5.12" (130)
059.03003.00-C	30	Knock-Out Shielded Screw Type-M5	NPT Threaded Pipe- wire exit	5.51" (140)	27.16" (690)	5.12" (130)
059.05001.00-A	50	Knock-Out Shielded Screw Type-M5	NPT Threaded Pipe- wire exit	5.51" (140)	27.16" (690)	5.12" (130)
059.05002.00-B	50	Knock-Out Shielded Screw Type-M5	NPT Threaded Pipe- wire exit	5.51" (140)	27.16" (690)	5.12" (130)
059.05003.00-C	50	Knock-Out Shielded Screw Type-M5	NPT Threaded Pipe- wire exit	5.51" (140)	27.16" (690)	5.12" (130)

*CONTACT FACTORY FOR TYPICAL INSERTION LOSS, dB



059 MRI ROOM AND SHIELDED ENCLOSURE FILTERS

059 MECHANICAL OUTLINES" (MM)



SERIES	(A)	В	C	D	E
A(1 LINE) (1/5/10/15A)	12.01"(305)	1.97''(50)	2.52''(64)	2.00"(51)	4.00"(102)
A(1 LINE) (30A)	12.01"(305)	1.97"(50)	2.52"(64)	2.00"(51)	4.00"(102)
A(1 LINE) (50A)	12.01"(305)	1.97"(50)	2.52''(64)	2.00"(51)	4.00"(102)
B(2 LINE) (1/5/10/15A)	12.01"(305)	3.50''(89)	2.52''(64)	2.00"(51)	4.00"(102)
B(2 LINE) (30A)	13.78''(350)	4.02"(102)	2.99"(76)	2.00"(51)	4.00"(102)
B(21 LINE) (50A)	13.78''(350)	5.00"(127)	2.99"(76)	2.00"(51)	4.00"(102)
C(3 LINE) (1/5/10A)	12.01"(305)	5.00"(127)	2.52''(64)	2.00"(51)	4.00"(102)
C(3 LINE) (15A)	13.78''(350)	5.00"(127)	2.99"(76)	2.00"(51)	4.00"(102)
C(2 INE) (204)	12 701/250	F 001/1F3	2 001/77)	2001/51	4.001/100)

Alcom electronics

Singel 3 | B-2550 Kontich | Belgium | Tel. +32 (0)3 458 30 33 info@alcom.be | www.alcom.be Rivium 1e straat 52 | 2909 LE Capelle aan den IJssel | The Netherlands Tel. +31 (0)10 288 25 00 | info@alcom.nl | www.alcom.nl