EUM-240SxxxBx

Features

- Full Power at Wide Output Current Range (Constant Power)
- Adjustable Output Current (AOC) with NFC
- DALI-2 and D4i Certified
- 3-Timer-Modes Dimmable
- Dim-to-Off with Standby Power ≤ 0.5 W
- Always-on Auxiliary Power: 24Vdc,125mA,3W (Transient Peak Power up to 10W)
- Integrated 16Vdc Bus Power Supply based on DALI-2
- Integrated Power Monitoring with High Accuracy up to $\pm 1\%$
- Output Lumen Compensation
- End-of-Life Indicator
- Thermal Sensing and Protection for LED Module
- Input Surge Protection: DM 6kV, CM 10kV
- All-Around Protection: IUVP, IOVP, OVP, SCP, OTP
- IP66 / IP67 and UL Dry / Damp / Wet Location
- TYPE HL, for Use in a Class I, Division 2 Hazardous (Classified) Location
- 7 Years Warranty

Description

The *EUM-240SxxxBx* series is a 240W, constant-current, NFC programmable and IP66/IP67 rated LED driver that operates from 90-305Vac input with excellent power factor. Created for intra-luminaire solutions and health monitoring applications, this family provides integrated AC power monitoring with an auxiliary voltage and dim-to-off functionality for powering low voltage, wireless controls. The dimming control supports two-way communication via DALI-2 and complies with D4i. The high efficiency of these drivers and compact metal case enables them to run cooler, significantly improving reliability and extending product life. To ensure trouble-free operation, protection is provided against input surge, input under voltage, input over voltage, output over voltage, short circuit, and over temperature.

Models

Adjustable Output	Full-Power Current	Default Output	Input Voltage	Output Voltage	Max. Output	Typical Efficiency	Power	ical Factor	Model Number
Current Range	Range (1)	Current	Range(2)	Range	Power	(3)		220Vac	(5)
70-1050mA	700-1050mA	700 mA	90~305 Vac/ 127~300 Vdc	115~343000	240 W	94.0%	0.99	0.96	EUM-240S105Bx
105-1500mA	1050-1500mA	1050 mA	90~305 Vac/ 127~300 Vdc		240 W	93.5%	0.99	0.96	EUM-240S150Bx
215-3500mA	2150-3500mA	2150 mA	90~305 Vac/ 127~300 Vdc		240 W	93.0%	0.99	0.96	EUM-240S350Bx ⁽⁴⁾
420-6700mA	4200-6700mA	4900 mA	90~305 Vac/ 127~300 Vdc	$18 \sim 57 V dc$	240 W	92.5%	0.99	0.96	EUM-240S670Bx ⁽⁴⁾

Notes: (1) Output current range with constant power at 240W

- (2) Certified input voltage range: UL, FCC 100-277Vac; otherwise 100-240Vac.
- (3) Measured at 100% load and 220Vac input (see below "General Specifications" for details).
- (4) SELV Output.
- (5) x = G are UL Recognized, ENEC and CCC, etc. models; x = T are UL Class P models; x = B are BIS models.



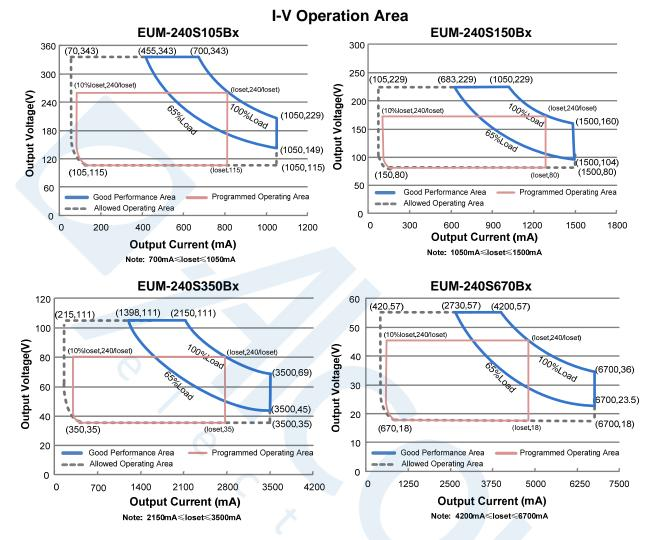
Singel 3 | B-2550 Kontich | Belgium | Tel. +32 (0)3 458 30 33 info@alcom.be | www.alcom.be Rivium 1e straat 52 | 2909 LE Capelle aan den IJssel | The Netherlands Tel. +31 (0)10 288 25 00 | info@alcom.nl | www.alcom.nl





Rev. A

EUM-240SxxxBx



Input Specifications

Parameter	Min.	Тур.	Max.	Notes
Input AC Voltage	90 Vac	-	305 Vac	
Input DC Voltage	127 Vdc	-	300 Vdc	
Input Frequency	47 Hz	-	63 Hz	
	-	-	0.75 MIU	UL8750; 277Vac/ 60Hz
Leakage Current	-	-	0.70 mA	IEC60598-1; 240Vac/ 60Hz,
	-	-	2.5 A	Measured at 100%load and 120 Vac input.
Input AC Current	-	-	1.32 A	Measured at 100%load and 220 Vac input.
Inrush Current(I ² t)	-	-	4.39 A ² s	At 220Vac input, 25°C cold start, duration=1.74ms, 10%lpk-10%lpk. See Inrush Current Waveform for the details.

2/14

EUM-240SxxxBx

Rev. A

Input Specifications (Continued)

Parameter	Min.	Тур.	Max.	Notes
PF	0.9	-	-	At 100-277Vac, 50-60Hz, 65%-100% load
THD	-	-	20%	(156-240W)
THD	-	-	10%	At 220-240Vac, 50-60Hz, 75%-100% load (180-240W)

Output Specifications

Parameter	Min.	Тур.	Max.	Notes
Output Current Tolerance	-5%loset	-	5%loset	At 100%load condition
Output Current Setting(loset) Range				
EUM-240S105Bx EUM-240S150Bx EUM-240S350Bx EUM-240S670Bx	70 mA 105 mA 215 mA 420 mA		1050 mA 1500 mA 3500 mA 6700 mA	
Output Current Setting Range with Constant Power EUM-240S105Bx EUM-240S150Bx EUM-240S350Bx EUM-240S670Bx	700 mA 1050 mA 2150 mA 4200 mA		1050 mA 1500 mA 3500 mA 6700 mA	
Total Output Current Ripple ((pk-pk)	-	5%lomax	10%Iomax	At 100%load condition. 20 MHz BW
Output Current Ripple at < 200 Hz (pk-pk)	0	2%lomax	-	At 100%load condition. Only this component of ripple is associated with visible flicker.
Startup Overshoot Current	- (-	10%Iomax	At 100%load condition
No Load Output Voltage EUM-240S105Bx EUM-240S150Bx EUM-240S350Bx EUM-240S670Bx			400 V 290 V 120 V 75 V	
Line Regulation	-	-	±0.5%	Measured at 100%load
Load Regulation	-	-	±3.0%	
Turn-on Delay Time	-	-	0.5 s	Measured at all dimming modes except DA LI-2,and 120-277Vac input,65%-100%Load
-	-	-	1.0 s	Measured at DALI-2 dimming mode, and 120-277Vac input, 65%-100% Load
Temperature Coefficient of loset	-	0.03%/°C	-	Case temperature = 0°C~Tc max
24V Auxiliary Output Voltage	21.6 V	24 V	26.4 V	
24V Auxiliary Output Source Current	0 mA	-	125 mA	Return terminal is "DA–"
24V Auxiliary Output Transient Peak Current@6W	-	-	250 mA	250mA peak for a maximum duration of 2.2 ms in a 6.0ms period during which time the average should not exceed 125mA.
24V Auxiliary Output Transient Peak Current@10W	-	-	425 mA	425mA peak for a maximum duration of 1.3 ms in a 5.2ms period during which time the average should not exceed 125mA.

Specifications are subject to changes without notice.

All specifications are typical at 25 $^{\circ}\!\mathrm{C}$ unless otherwise stated.

Fax: 86-571-86601139 sales

EUM-240SxxxBx

Rev. A

Output Specifications (Continued)

Parameter	Min.	Тур.	Max.	Notes
Integrated DALI-2 Bus Power Supply Voltage	12 Vdc	16 Vdc	20 Vdc	Voltage is depending on loading.
Integrated DALI-2 Bus Power Supply Current	50 mA	-	60 mA	Return terminal is "DA-"

Notes: (1) DALI-2 bus power supply is enabled by default and can be disabled via programming interface. (2) DALI-2 bus power supply supports automatic shut-down and restart after short-circuit.

General Specifications

Parameter	Min.	Тур.	Max.	Notes
Efficiency at 120 Vac input:				
EUM-240S105Bx				
lo= 700 mA	89.0%	91.0%	-	
lo=1050 mA	89.0%	91.0%	-	
EUM-240S150Bx lo=1050 mA	88.5%	90.5%		Measured at 100%load and steady-state
lo=1000 mA	88.5%	90.5%	-	temperature in 25°C ambient;
EUM-240S350Bx	00.5 %	90.5 %	-	(Efficiency will be about 2.0% lower if
lo=2150 mA	88.0%	90.0%	-	measured immediately after startup.)
lo=3500 mA	87.5%	89.5%	-	
EUM-240S670Bx				
lo=4200 mA	87.5%	89.5%	-	
lo=6700 mA	86.5%	88.5%	-	
Efficiency at 220 Vac input:				
EUM-240S105Bx				
lo= 700 mA	92.0%	94.0%	-	
lo=1050 mA	92.0%	94.0%	-	
EUM-240S150Bx				Measured at 100%load and steady-state
lo=1050 mA	91.5%	93.5%	-	temperature in 25°C ambient;
Io=1500 mA	91.0%	93.0%	-	(Efficiency will be about 2.0% lower if
EUM-240S350Bx lo=2150 mA	91.0%	93.0%		measured immediately after startup.)
lo=3500 mA	90.5%	92.5%	-	, , , , , , , , , , , , , , , , , , , ,
EUM-240S670Bx	90.570	92.570	-	
lo=4200 mA	90.5%	92.5%	_	
lo=6700 mA	90.0%	92.0%	-	
Efficiency at 277 Vac input:				
EUM-240S105Bx				
lo= 700 mA	92.5%	94.5%	<u> </u>	
lo=1050 mA	92.5%	94.5%	-	
EUM-240S150Bx				Measured at 100%load and steady-state
lo=1050 mA	92.0%	94.0%	-	temperature in 25°C ambient;
lo=1500 mA	91.5%	93.5%	-	(Efficiency will be about 2.0% lower if
EUM-240S350Bx	04 50/	00.5%		measured immediately after startup.)
lo=2150 mA	91.5% 90.5%	93.5% 92.5%	-	
lo=3500 mA EUM-240S670Bx	90.5%	92.5%	-	
lo=4200 mA	91.0%	93.0%	_	
lo=6700 mA	90.0%	92.0%	_	
10-0700 11/1	50.070	52.070		· · · · · · · · · · · · · · · · · · ·
Power Metering Accuracy	-1%	-	1%	Measured at 220Vac input and 100%load
Standby Power	-	-	0.5 W	Measured at 230Vac/50Hz; Dimming off
MTBF	-	201,000 Hours	-	Measured at 220Vac input, 80%load and 25°C ambient temperature (MIL-HDBK-217F)

Specifications are subject to changes without notice.

All specifications are typical at 25°C unless otherwise stated.

Fax: 86-571-86601139 sales@inv

Rev. A

General Specifications (Continued)

Parameter	Min.	Тур.	Max.	Notes
Lifetime	-	101,000 Hours	-	Measured at 220Vac input, 80%load and 70°C case temperature; See lifetime vs. Tc curve for the details
Operating Case Temperature for Safety Tc_s	-40°C	-	+90°C	
Operating Case Temperature for Warranty Tc_w	-40°C	-	+75°C	Case temperature for 7 years warranty Humidity: 10% RH to 95% RH;
Storage Temperature	-40°C	-	+85°C	Humidity: 5%RH to 95%RH
Dimensions Inches (L × W × H) Millimeters (L × W × H)	7.91 × 2.66 × 1.52 201 × 67.5 × 38.5			With mounting ear 8.58 × 2.66 × 1.52 218 × 67.5 × 38.5
Net Weight	-	1050 g	-	

Dimming Specifications

Parameter		Min.	Тур.	Max.	Notes
DA+, DA- High Level		9.5 V	16 V	22.5 V	
DA+, DA- Low Level		-6.5 V	0 V	6.5 V	
DA+, DA- Current		0 mA	-	2 mA	
Dimming	EUM-240S105Bx EUM-240S150Bx EUM-240S350Bx EUM-240S670Bx	10%loset	-	loset	$\begin{array}{l} \mbox{700 mA} \leqslant \mbox{loset} \leqslant 1050 \mbox{ mA} \\ \mbox{1050 mA} \leqslant \mbox{loset} \leqslant 1500 \mbox{ mA} \\ \mbox{2150 mA} \leqslant \mbox{loset} \leqslant 3500 \mbox{ mA} \\ \mbox{4200 mA} \leqslant \mbox{loset} \leqslant 6700 \mbox{ mA} \\ \end{array}$
Output Range	EUM-240S105Bx 70 mA EUM-240S150Bx 105 mA EUM-240S150Bx 215 mA EUM-240S670Bx 420 mA		×	loset	70 mA ≤ loset < 700 mA 105 mA ≤ loset < 1050 mA 215 mA ≤ loset < 2150 mA 420 mA ≤ loset < 4200 mA

Safety & EMC Compliance

Safety Category	Standard
UL/CUL	UL8750,CAN/CSA-C22.2 No. 250.13
ENEC & CE	EN 61347-1, EN61347-2-13
СВ	IEC 61347-1, IEC 61347-2-13
CCC	GB 19510.1, GB 19510.14
PSE	J 61347-1, J 61347-2-13
BIS	IS 15885(Part2/Sec13)
Global Mark	AS/NZS 61347.1, AS/NZS 61347.2.13
KS	KS C 7655

EUM-240SxxxBx

Rev. A

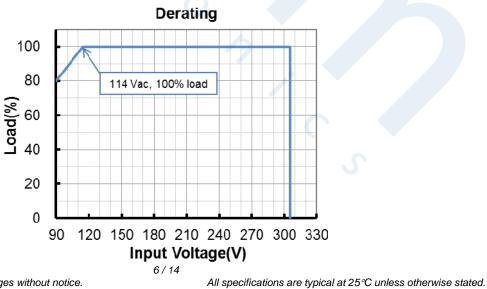
Safety & EMC Compliance (Continued)

EMI Standards	Notes				
EN 55015/GB 17743/KN 15 ⁽¹⁾	Conducted emission Test &Radiated emission Test				
EN 61000-3-2/GB 17625.1	Harmonic current emissions				
EN 61000-3-3	Voltage fluctuations & flicker				
	ANSI C63.4 Class B				
FCC Part 15 ⁽¹⁾	This device complies with Part 15 of the FCC Rules. Operation is subject to the following two conditions: [1] this device may not cause harmful interference, and [2] this device must accept any interference received, including interference that may cause undesired operation.				
EMS Standards	Notes				
EN 61000-4-2	Electrostatic Discharge (ESD): 8 kV air discharge, 4 kV contact discharge				
EN 61000-4-3	Radio-Frequency Electromagnetic Field Susceptibility Test-RS				
EN 61000-4-4	Electrical Fast Transient / Burst-EFT				
EN 61000-4-5	Surge Immunity Test: AC Power Line: Differential Mode 6 kV, Common Mode 10 kV				
EN 61000-4-6	Conducted Radio Frequency Disturbances Test-CS				
EN 61000-4-8	Power Frequency Magnetic Field Test				
EN 61000-4-11	Voltage Dips				
EN 61547	Electromagnetic Immunity Requirements Applies To Lighting Equipment				
DALI-2 Standards	Notes				
DALI-2 ⁽²⁾	IEC 62386-101, -102 & -207				

Notes: (1) This LED driver meets the EMI specifications above, but EMI performance of a luminaire that contains it depends also on the other devices connected to the driver and on the fixture itself.

(2) DALI parts: 101, 102, 150, 207, 250, 251, 252, 253.

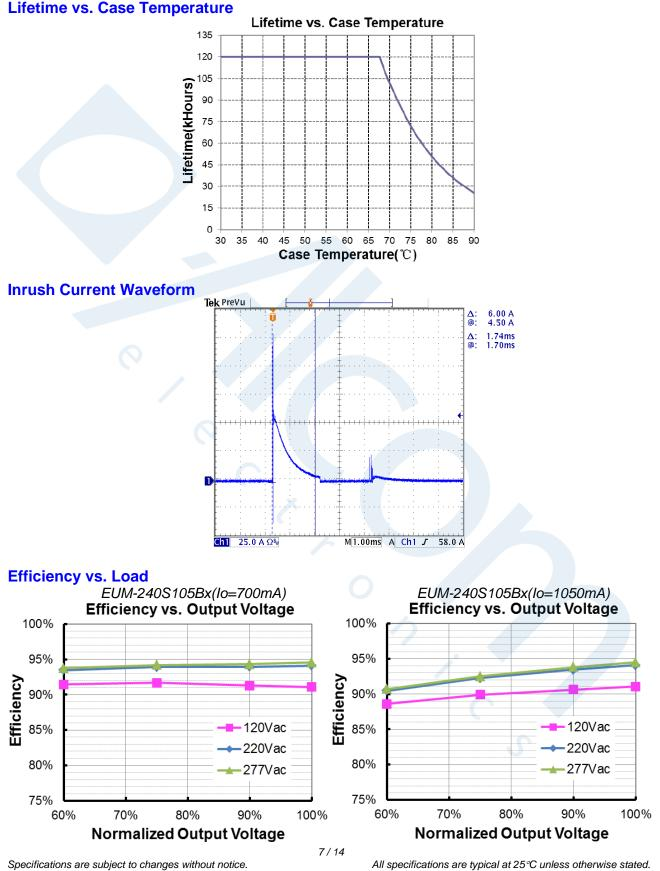
Derating



Specifications are subject to changes without notice.

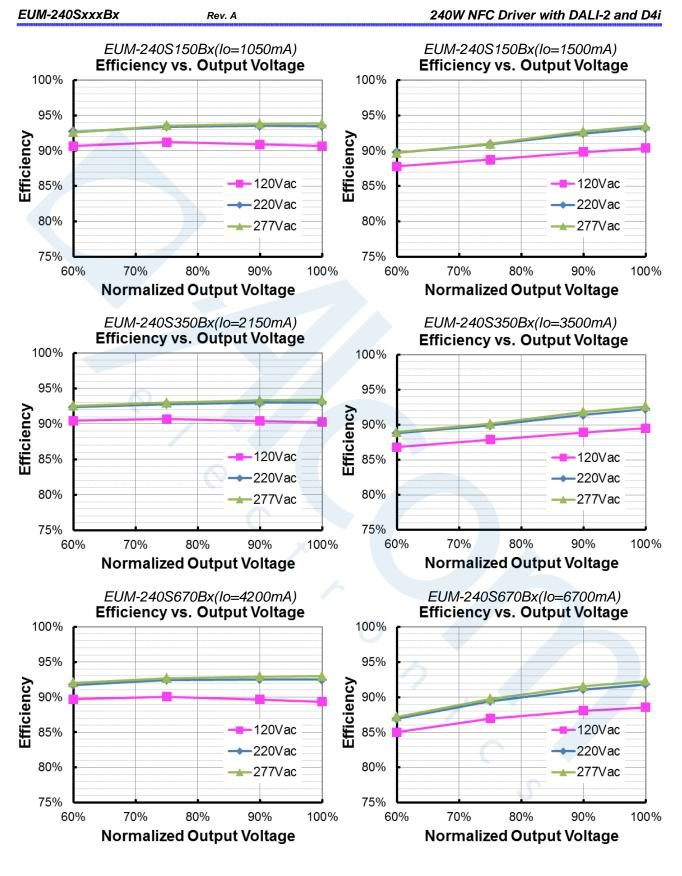
Rev. A

EUM-240SxxxBx



www.inventronics-co.com Tel: 86-571-56565800

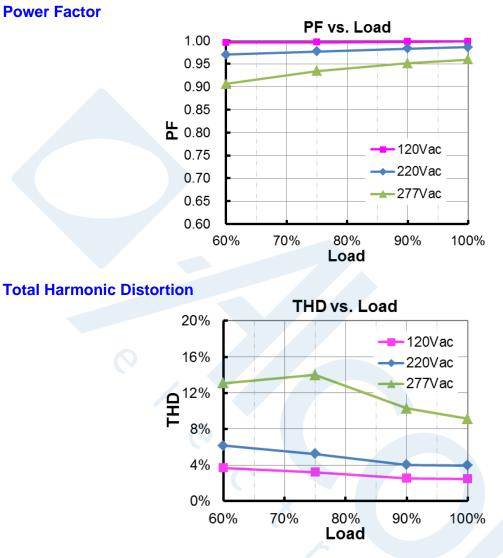
I-56565800 Fax: 86-571-86601139



8/14

Rev. A

EUM-240SxxxBx



Protection Functions

Pa	Parameter		Тур.	Max.	Notes		
	R1 (Start derating)	-	1.67 kΩ	-	The output current starts to decrease linearly when the actual NTC resistance value is lower than R1, until R2 is reached.		
External Thermal Protection	R2 (Stop derating)	-	1.27 kΩ	-	When the actual NTC resistance value is lower than R2, the output current will stay at the programmed Protection Current Floor.		
	Protection Current Floor	10%loset	20%loset	100%loset	10%loset > lomin (default setting is 20%)		
		Iomin	20%loset	100%loset	10%loset ≤ lomin (default setting is 20%)		
Over Tempera	ature Protection	Decreases output current, returning to normal after over temperature is removed.					
Short Circuit Protection		Auto Recovery. No damage will occur when any output is short circuited. The output shall return to normal when the fault condition is removed.					
Over Voltage	Protection	Limits outpu	t voltage at no	load and in c	ase the normal voltage limit fails.		

Specifications are subject to changes without notice.

9/14

All specifications are typical at 25°C unless otherwise stated.

Fax: 86-571-86601139 sales@in

EUM-240SxxxBx

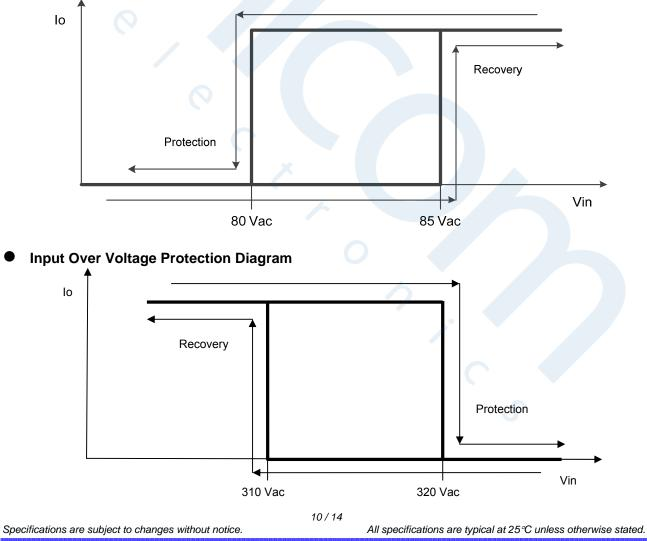
Rev. A

Protection Functions (Continued)

Pa	rameter	Min.	Тур.	Max.	Notes
Input Under Voltage	Input Under Voltage Protection	70 Vac	80 Vac	90 Vac	Turn off the output when the input voltage falls below protection voltage.
Protection (IUVP)	Input Under Voltage Recovery	75 Vac	85 Vac	95 Vac	Auto Recovery. The driver will restart when the input voltage exceeds recovery voltage.
Input Quer	Input Over Voltage Protection	310 Vac	320 Vac	330 Vac	Turn off the output when the input voltage exceeds protection voltage.
Input Over Voltage Protection (IOVP)	Input Over Voltage Recovery	300 Vac	310 Vac	320 Vac	Auto Recovery. The driver will restart when the input voltage falls below recovery voltage.
	Max. of Input Over Voltage	-	-	350 Vac	The driver can survive stabilized input over voltage conditions up to 350Vac for a total of 8 hours.

Note: (1) The recommended NTC type is $10k\Omega$ NTC, Murata NCP18XH103J03RB.

Input Under Voltage Protection Diagram



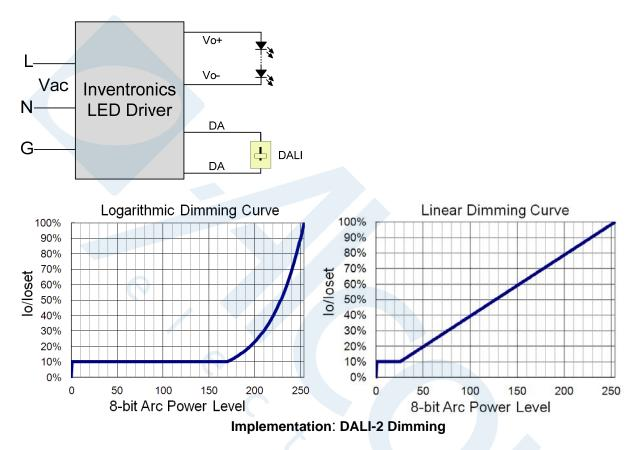
EUM-240SxxxBx

Rev. A

Dimming

• DALI-2 Dimming

The recommended implementation of the dimming control is provided below.



• Time Dimming

Time dimming control includes 3 kinds of modes, they are Self Adapting-Midnight, Self Adapting-Percentage and Traditional Timer.

- Self Adapting-Midnight: Automatically adjusts the dimming curve based on the on-time of past two days (if difference <15 minutes), assuming that the center point of the dimming curve is midnight local time.
- Self Adapting-Percentage: Automatically adjusts the on-time of each step by a constant percentage = (actual on-time for the past 2 days if difference <15 min) / (programmed on-time from the dimming curve).
- Traditional Timer: Follows the programmed timing curve after power on with no changes.

Output Lumen Compensation

Output Lumen Compensation (OLC) may be used to maintain constant light output over the life of the LEDs by driving them at a reduced current when new, then gradually increasing the drive current over time to counteract LED lumen degradation.

EUM-240SxxxBx

Rev. A

• End Of Life

End-of-Life (EOL) is providing a visual notification to a user that the LED module has reached the end of manufacturer-specified life and that the replacement is recommended. Once active, an indication is given at each power-up of the driver, which the driver indicates this through a lower light output during the first 1 minute before normal operation is continued.

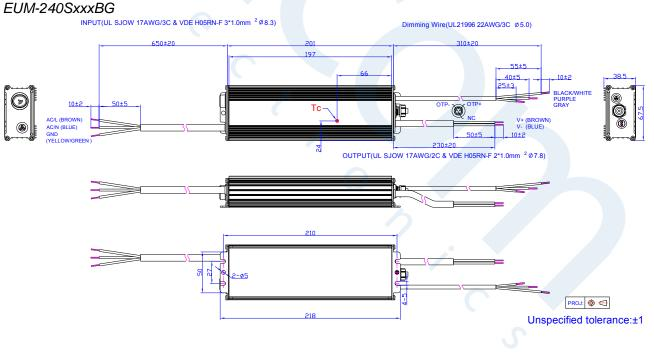
Programming Connection Diagram



Note: The driver does not need to be powered on during the programming process.

Please refer to <u>PRG-NFC-H</u> or <u>PRG-NFC-D</u> (Programmer) datasheet for details.

Mechanical Outline

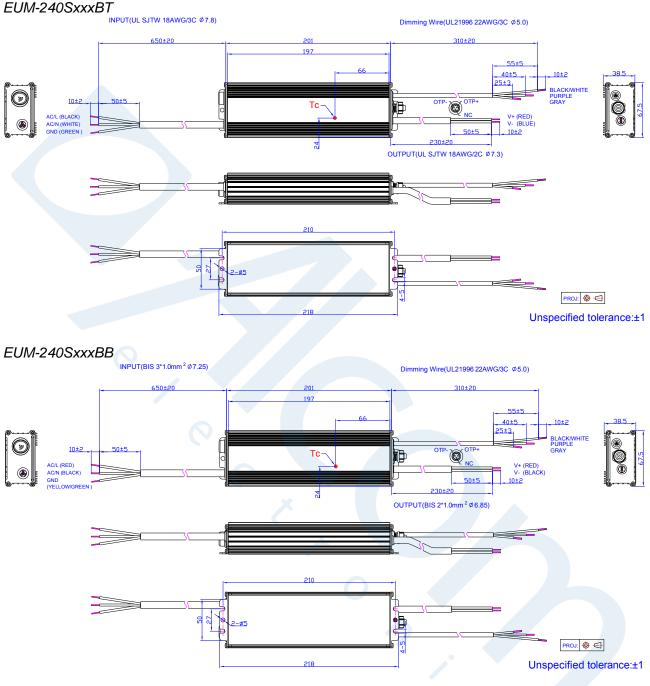


Specifications are subject to changes without notice.

Rev. A

240W NFC Driver with DALI-2 and D4i

EUM-240SxxxBx



RoHS Compliance

Our products comply with reference to RoHS Directive (EU) 2015/863 amending 2011/65/EU, calling for the elimination of lead and other hazardous substances from electronic products.

All specifications are typical at 25°C unless otherwise stated.

EUM-240SxxxBx

Rev. A

Revision History

Change Date	Rev.	Description of Change		
		Item	From	То
2020-07-07	А	Datasheet Release	/	/



Singel 3 | B-2550 Kontich | Belgium | Tel. +32 (0)3 458 30 33 info@alcom.be | www.alcom.be Rivium 1e straat 52 | 2909 LE Capelle aan den IJssel | The Netherlands Tel. +31 (0)10 288 25 00 | info@alcom.nl | www.alcom.nl