EUM-680SxxxMGS

680W Programmable Driver with INV Digital Dimming

Features

- Panel mount connectors facilitates installation
- Brackets accommodates variety of hanging applications
- Ultra High Efficiency (Up to 96.0%)
- Full Power at Wide Output Current Range (Constant Power)

Rev.A

- Adjustable Output Current (AOC)with Programmability
- Isolated 0-10V/PWM/3-Timer-Modes Dimmable
- INV Digital Dimming, UART Based Communication Protocol
- Dim-to-Off with Standby Power ≤ 0.5 W
- Minimum Dimming Level with 5% or 10% Selectable
- Maximum Dimming Level with 9V or 10V Selectable
- Fade Time Adjustable
- Always-on Auxiliary Power: 12Vdc, 250mA
- Low inrush current
- Output Lumen Compensation
- End-of-Life Indicator
- Input Surge Protection: DM 6kV, CM 10kV
- All-Around Protection: IOVP,IUVP, OVP, SCP, OTP
- IP66 / IP67 and UL Dry / Damp / Wet Location
- TYPE HL, for use in a Class I, Division 2 hazardous (Classified) location
- 5 Years Warranty

Description

Models

The *EUM-680SxxxMGS* series is a 680W, constant-current, programmable and IP66/IP67 rated LED driver that operates from 90-305Vac input with excellent power factor. Created for many lighting applications including high mast, sports, UV-LED, aquaculture and horticulture, etc. It provides an auxiliary voltage and dim-to-off functionality for powering low voltage, wireless controls. The dimming control supports 0-10V dimming as well as two-way communication via Digital Dimming, a UART based communication protocol. The high efficiency of these drivers and compact metal case enables them to run cooler, significantly improving reliability and extending product life. To ensure trouble-free operation, protection is provided against input surge, input under voltage, input over voltage, short circuit, and over temperature.

Adjustable Output	Full-Power Current	Default Output	Input Voltage	Output Voltage	Max.	Typical Efficiency	Power	ical Factor	Model Number
Current Range		Current	0	Range	Power	(3)		220Vac	
0.125-1.7A	1.25-1.7A	1.7 A	90~305Vac 127~300Vdc	200 ~ 544Vdc	680 W	95.5%	0.99	0.96	EUM-680S170MGS
0.18-2.4A	1.8-2.4A	2.1 A	90~305Vac 127~300Vdc	141.5 ~378Vdc	680 W	94.5%	0.99	0.96	EUM-680S240MGS
0.26-3.5A	2.6-3.5A	3.5 A	90~305Vac 127~300Vdc	97.1 ~ 262Vdc	680 W	95.0%	0.99	0.96	EUM-680S350MGS
0.42-5.6A	4.2-5.6A	5.6 A	90~305Vac 127~300Vdc	60.7 ~ 163Vdc	680 W	94.5%	0.99	0.96	EUM-680S560MGS
0.63-8.4A	6.3-8.4A	8.4 A	90~305Vac 127~300Vdc	40.4 ~ 108Vdc	680 W	95.0%	0.99	0.96	EUM-680S840MGS ⁽⁴⁾
1.26-15.0A	12.6-15.0A	15.0 A	90~305Vac 127~300Vdc	22.6 ~ 54Vdc	680 W	95.5%	0.99	0.96	EUM-680S15AMGS ⁽⁴⁾

Notes: (1) Output current range with constant power at 680W. (2) Certified voltage range: 100-277Vac



Singel 3 | B-2550 Kontich | Belgium | Tel. +32 (0)3 458 30 33 info@alcom.be | www.alcom.be Rivium 1e straat 52 | 2909 LE Capelle aan den IJssel | The Netherlands Tel. +31 (0)10 288 25 00 | info@alcom.nl | www.alcom.nl



CB ((C) EHE (C) C €

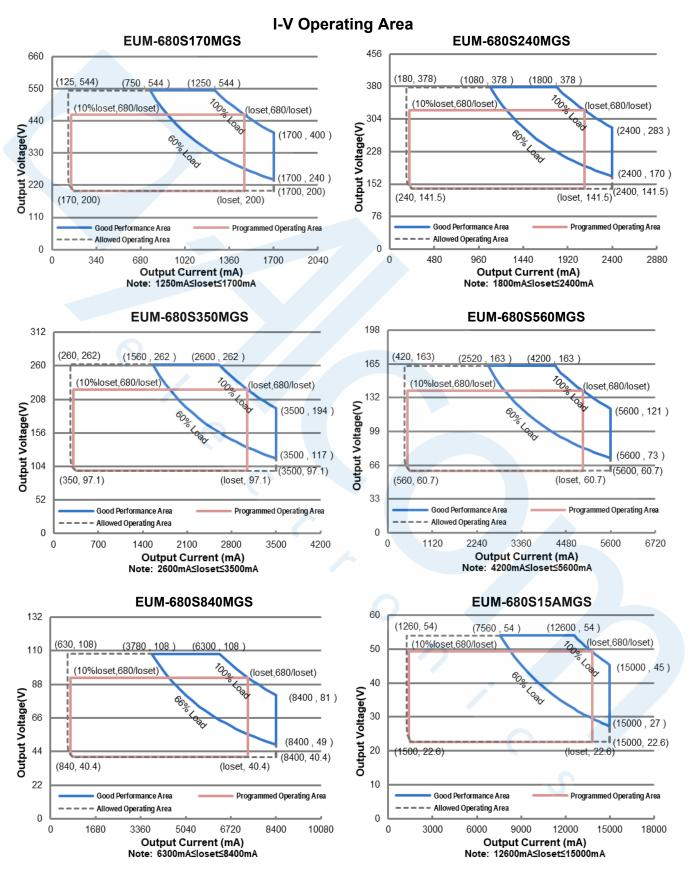
EUM-680SxxxMGS

Rev.A

680W Programmable Driver with INV Digital Dimming

(3) Measured at 100% load and 220Vac input (see below "General Specifications" for details).

(4) SELV output



EUM-680SxxxMGS

Rev.A

Input Specifications

Parameter	Min.	Тур.	Max.	Notes
Input AC Voltage	90 Vac	-	305 Vac	
Input DC Voltage	127 Vdc	-	300 Vdc	
Input Frequency	47 Hz	-	63 Hz	
	-	-	0.75 MIU	UL8750; 277 Vac/ 60Hz
Leakage Current			0.70 mA	IEC60598-1; 240 Vac/ 60Hz
Input AC Current	-	-	6.9 A	Measured at 100% load and 120 Vac input.
Input AC Current	-	-	3.6 A	Measured at 100% load and 220 Vac input.
Inrush Current(I ² t)	-	-	2.1 A ² s	At 220 Vac input, 25°C cold start, duration=14.2 ms, 10%lpk-10%lpk. See Inrush Current Waveform for the details.
PF	0.90	-	-	At 100-277 Vac, 50-60Hz, 60%-100% Load
THD		-	20%	(408 - 680W)
THD			10%	At 220-240 Vac, 50-60Hz, 75%-100% Load (510 - 680W)

Output Specifications

Parameter	Min.	Тур.	Max.	Notes
Output Current Tolerance	-5%loset	-	5%loset	100% load
Output Current Setting(loset)	2			
Range				
EUM-680S170MGS	125 mA	-	1700 mA	
EUM-680S240MGS	180 mA	-	2400 mA	
EUM-680S350MGS	260 mA	-	3500 mA	
EUM-680S560MGS	420 mA	×	5600 mA	
EUM-680S840MGS	630 mA	-	8400 mA	
EUM-680S15AMGS	1260 mA	-	15000 mA	
Output Current Setting Range				
with Constant Power				
EUM-680S170MGS	1250 mA	-	1700 mA	
EUM-680S240MGS	1800 mA	-	2400 mA	
EUM-680S350MGS	2600 mA	-	3500 mA	
EUM-680S560MGS	4200 mA	-	5600 mA	
EUM-680S840MGS	6300 mA	-	8400 mA	
EUM-680S15AMGS	12600 mA	-	15000 mA	
Total Output Current Ripple		5%lomax	10%Iomax	100% load, 20 MHz BW
(pk-pk)	-	5%IUIIIAX	10%1011188	
Output Current Ripple at				
< 200 Hz (pk-pk)	-	-	2%lomax	70%-100% load
Startup Overshoot Current	-	-	10%Iomax	100% load
No Load Output Voltage				
EUM-680S170MGS	-	-	600 V	
EUM-680S240MGS	-	-	420 V	7.
EUM-680S350MGS	-	-	300 V	`
EUM-680S560MGS	-	-	220 V	
EUM-680S840MGS	-	-	120 V	
EUM-680S15AMGS	-	-	60 V	
Line Regulation	-	-	±0.5%	100% load

Specifications are subject to changes without notice.

3/17

EUM-680SxxxMGS

Rev.A

Output Specifications (Continued)

Parameter	Min.	Тур.	Max.	Notes
Load Regulation	-	-	±3.0%	
Turn-on Delay Time	-	-	0.5 s	Measured at 120-277 Vac input, 60%- 100% Load
Temperature Coefficient of loset	-	0.03%/°C	-	Case temperature = 0°C ~Tc max
12V Auxiliary Output Voltage	10.8 V	12 V	13.2 V	
12V Auxiliary Output Source Current	0 mA	-	250 mA	Return terminal is "Dim−"
12V Auxiliary Output Transient Peak Current@6W	-	-	500 mA	500 mA peak for a maximum duration of 2. 2ms in a 6.0ms period during which time th e average should not exceed 250 mA.
12V Auxiliary Output Transient Peak Current@10W	-	-	850 mA	850 mA peak for a maximum duration of 1. 3ms in a 5.2ms period during which time th e average should not exceed 250 mA.

General Specifications

Parameter	Min.	Тур.	Max.	Notes
Efficiency at 120 Vac input:				
EUM-680S170MGS				
lo= 1250 mA	92.0%	94.0%	-	
lo= 1700 mA	92.0%	94.0%	-	
EUM-680S240MGS				
lo= 1800 mA	90.5%	92.5%	-	
lo= 2400 mA	90.0%	92.0%	-	
EUM-680S350MGS				Measured at 100% load and steady-state
lo= 2600 mA	90.0%	92.0%	-	temperature in 25°C ambient;
lo= 3500 mA	90.5%	92.5%	-	(Efficiency will be about 2.0% lower if
EUM-680S560MGS	00.00 <i>/</i>	00.00/		measured immediately after startup.)
lo= 4200 mA	90.0%	92.0%	-	modeling inmediatory after startap.)
lo= 5600 mA	90.0%	92.0%	-	
EUM-680S840MGS lo= 6300 mA	90.5%	92.5%		
lo= 8400 mA	90.5% 90.5%	92.5%	-	
EUM-680S15AMGS	30.370	92.570		
lo= 12600 mA	92.0%	94.0%	_	
lo= 15000 mA	92.0%	94.0%	_	
Efficiency at 220 Vac input:				
EUM-680S170MGS				
lo= 1250 mA	93.5%	95.5%	(-)	
lo= 1700 mA	93.5%	95.5%	-	
EUM-680S240MGS				
lo= 1800 mA	92.5%	94.5%	-	
lo= 2400 mA	92.5%	94.5%	-	
EUM-680S350MGS	00 50/	04 50/		Measured at 100% load and steady-state
lo= 2600 mA	92.5%	94.5%	-	temperature in 25°C ambient;
lo= 3500 mA EUM-680S560MGS	93.0%	95.0%	-	(Efficiency will be about 2.0% lower if
lo= 4200 mA	92.5%	94.5%		measured immediately after startup.)
lo= 4200 mA	92.5%	94.5% 94.5%	-	
EUM-680S840MGS	52.570	J . 70	-	
Io= 6300 mA	93.0%	95.0%	-	
lo= 8400 mA	93.0%	95.0%	-	J
EUM-680S15AMGS				-
lo= 12600 mA	93.5%	95.5%	-	
lo= 15000 mA	93.5%	95.5%	-	

EUM-680SxxxMGS

Rev.A

General Specifications (Continued)

Parameter	Min.	Тур.	Max.	Notes
Efficiency at 277 Vac input: EUM-680S170MGS				
lo= 1250 mA lo= 1700 mA	93.5% 93.5%	95.5% 95.5%	-	
EUM-680S240MGS lo= 1800 mA	93.0%	95.0%	-	
lo= 2400 mA EUM-680S350MGS	93.0%	95.0%	-	Measured at 100% load and steady-state
lo= 2600 mA lo= 3500 mA	93.0% 93.5%	95.0% 95.5%	-	temperature in 25°C ambient; (Efficiency will be about 2.0% lower if
EUM-680S560MGS lo= 4200 mA	93.0%	95.0%	-	measured immediately after startup.)
lo= 5600 mA EUM-680S840MGS lo= 6300 mA	93.0% 93.0%	95.0% 95.0%	-	
IO- 0300 IIIA Io= 8400 mA EUM-680S15AMGS	93.0% 93.0%	95.0% 95.0%	-	
lo= 12600 mA lo= 15000 mA	94.0% 94.0%	96.0% 96.0%		
Standby Power		-	0.5 W	Measured at 230 Vac/50Hz; Dimming off
MTBF	-	201,000 Hours	-	Measured at 220 Vac input, 80%Load and 25°C ambient temperature (MIL-HDBK-217F)
Lifetime	-	107,000 Hours		Measured at 220 Vac input, 80%Load and 70°C case temperature; See lifetime vs. Tc curve for the details
	-	67,000 Hours	-	Measured at 220 Vac input, 100%Load and 40°C ambient temperature
Operating Case Temperature for Safety Tc_s	-40°C	-	+90°C	
Operating Case Temperature for Warranty Tc_w	-40°C	-	+80°C	Case temperature for 5 years warranty Humidity: 10% RH to 95% RH;
Storage Temperature	-40°C	-	+85°C	Humidity: 5% <mark>RH</mark> to 95%RH
Dimensions Inches (L × W × H) Millimeters (L × W × H)	-	.83 × 5.94 × 1. 275 × 151× 46		With mounting ear 11.81 × 5.94 × 1.81 300 × 151× 46
Net Weight	-	3180 g	-	

Dimming Specifications

Parameter	Min.	Тур.	Max.	Notes
Absolute Maximum Voltage on the Vdim (+) Pin	-20 V	-	20 V	
Source Current on Vdim (+)Pin	200 uA	300 uA	450 uA	Vdim(+) = 0 V

5/17

EUM-680SxxxMGS

Rev.A

Dimming Specifications (Continued)

	Parameter	Min.	Тур.	Max.	Notes
Dimming Output Range	EUM-680S170MGS EUM-680S240MGS EUM-680S350MGS EUM-680S560MGS EUM-680S840MGS EUM-680S15AMGS	10%loset	-	loset	1250 mA ≤ loset ≤ 1700 mA 1800 mA ≤ loset ≤ 2400 mA 2600 mA ≤ loset ≤ 3500 mA 4200 mA ≤ loset ≤ 5600 mA 6300 mA ≤ loset ≤ 8400 mA 12600 mA ≤ loset ≤ 15000 mA
with 10%- 100% (Default)	EUM-680S170MGS EUM-680S240MGS EUM-680S350MGS EUM-680S560MGS EUM-680S840MGS EUM-680S15AMGS	125 mA 180 mA 260 mA 420 mA 630 mA 1260 mA	-	loset	$\begin{array}{l} 125 \text{ mA} \leq \text{loset} < 1250 \text{ mA} \\ 180 \text{ mA} \leq \text{loset} < 1800 \text{ mA} \\ 260 \text{ mA} \leq \text{loset} < 2600 \text{ mA} \\ 420 \text{ mA} \leq \text{loset} < 4200 \text{ mA} \\ 630 \text{ mA} \leq \text{loset} < 6300 \text{ mA} \\ 1260 \text{ mA} \leq \text{loset} < 12600 \text{ mA} \end{array}$
Dimming Output Range	EUM-680S170MGS EUM-680S240MGS EUM-680S350MGS EUM-680S560MGS EUM-680S840MGS EUM-680S15AMGS	5%loset		loset	$\begin{array}{l} 1250 \text{ mA} \leq \text{loset} \leq 1700 \text{ mA} \\ 1800 \text{ mA} \leq \text{loset} \leq 2400 \text{ mA} \\ 2600 \text{ mA} \leq \text{loset} \leq 3500 \text{ mA} \\ 4200 \text{ mA} \leq \text{loset} \leq 5600 \text{ mA} \\ 6300 \text{ mA} \leq \text{loset} \leq 8400 \text{ mA} \\ 12600 \text{ mA} \leq \text{loset} \leq 15000 \text{ mA} \end{array}$
with 5%- 100% (Settable)	EUM-680S170MGS EUM-680S240MGS EUM-680S350MGS EUM-680S560MGS EUM-680S840MGS EUM-680S15AMGS	63 mA 90 mA 130 mA 210 mA 315 mA 630 mA	-	loset	125 mA ≤ loset < 1250 mA 180 mA ≤ loset < 1800 mA 260 mA ≤ loset < 2600 mA 420 mA ≤ loset < 4200 mA 630 mA ≤ loset < 6300 mA 1260 mA ≤ loset < 12600 mA
Recommer Range	nded Dimming Input	0 V	-	10 V	
Dim off Vol	Itage	0.35 V	0.5 V	0.65 V	Default 0.10V/ dimming mode
Dim on Vol	tage	0.55 V	0.7 V	0.85 V	Default 0-10V dimming mode.
Hysteresis			0.2 V	-	
PWM_in H	igh Level	3 V	~	10 V	
PWM_in Lo	ow Level	-0.3 V	-	0.6 V	
PWM_in Fr	requency Range	200 Hz	-	3 KHz	
PWM_in D	uty Cycle	1%	-	99%	
PWM Dimr Logic)	ning off (Positive	3%	5%	8%	Dimming mode set to PWM in PC interface.
	ning on (Positive	5%	7%	10% 🧹	b 🖉
PWM Dimr Logic)	ning off (Negative	92%	95%	97%	
	ning on (Negative	90%	93%	95%	
Hysteresis		-	2%	-	

Safety & EMC Compliance

Safety Category	Standard
UL/CUL	UL8750,CAN/CSA-C22.2 No. 250.13
ENEC & CE	EN 61347-1, EN 61347-2-13

Specifications are subject to changes without notice.

6/17

EUM-680SxxxMGS

Rev.A

Safety & EMC Compliance (Continued)

Safety Category	Standard
СВ	IEC 61347-1, IEC 61347-2-13
CCC	GB 19510.1, GB 19510.14
EAC	ГОСТ Р МЭК 61347-1, ГОСТ ІЕС 61347-2-13
NOM	NOM-058-SCFI
EMI Standards	Notes
EN 55015/GB 17743 ⁽¹⁾	Conducted emission Test & Radiated emission Test
EN 61000-3-2/GB 17625.1	Harmonic current emissions
EN 61000-3-3	Voltage fluctuations & flicker
FCC Part 15 ⁽¹⁾	ANSI C63.4 Class B This device complies with Part 15 of the FCC Rules. Operation is subject to the following two conditions: [1] this device may not cause harmful interference, and [2] this device must accept any interference received, including interference that may cause undesired Operation.
EMS Standards	Notes
EN 61000-4-2	Electrostatic Discharge (ESD): 8 kV air discharge, 4 kV contact discharge
EN 61000-4-3	Radio-Frequency Electromagnetic Field Susceptibility Test-RS
EN 61000-4-4	Electrical Fast Transient / Burst-EFT
EN 61000-4-5	Surge Immunity Test: AC Power Line: Differential Mode 6 kV, Common Mode 10 kV
EN 61000-4-6	Conducted Radio Frequency Disturbances Test-CS
EN 61000-4-8	Power Frequency Magnetic Field Test
EN 61000-4-11	Voltage Dips
EN 61547	Electromagnetic Immunity Requirements Applies To Lighting Equipment

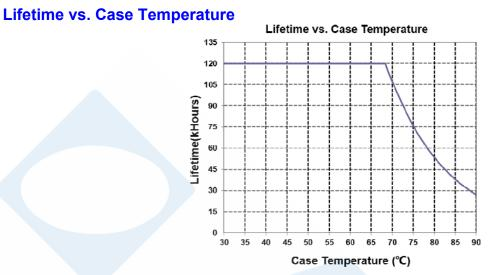
Note: (1) This LED driver meets the EMI specifications above, but EMI performance of a luminaire that contains it depends also on the other devices connected to the driver and on the fixture itself.

Rev.A

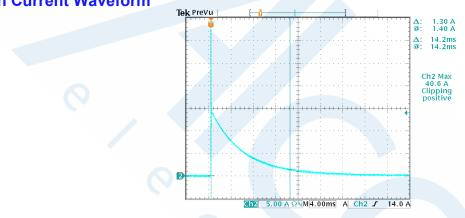
680W Programmable Driver with INV Digital Dimming

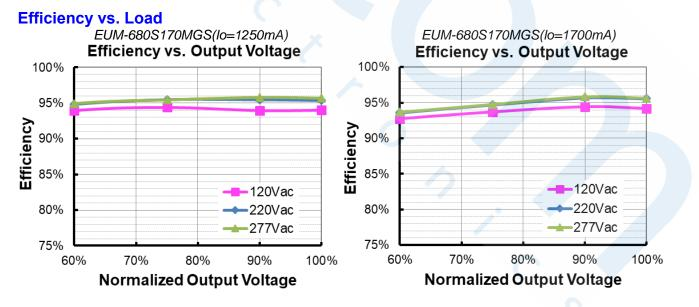
0014881300044887300044881300044887300044887300044887300044887

EUM-680SxxxMGS

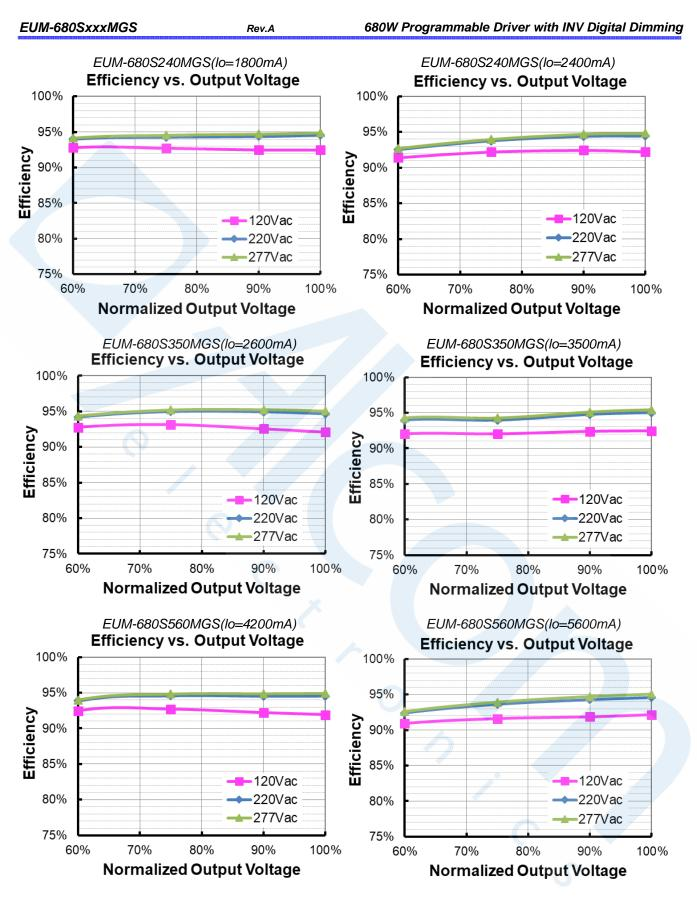




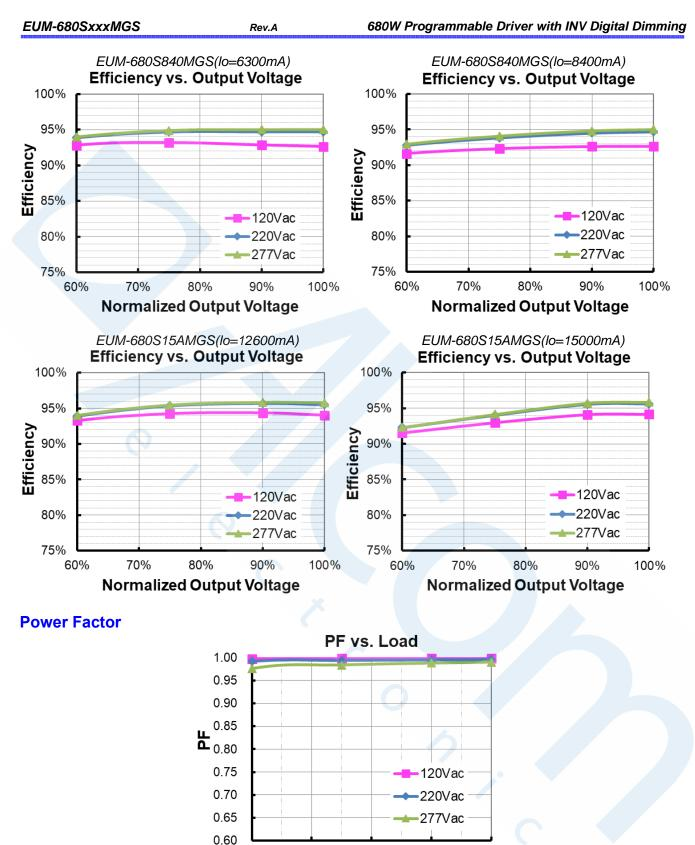




Specifications are subject to changes without notice.



9/17



10/17

All specifications are typical at 25°C unless otherwise stated.

100%

90%

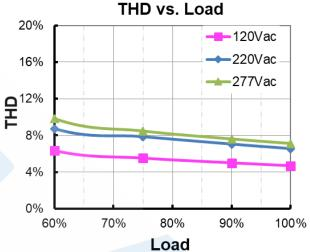
70%

60%

EUM-680SxxxMGS

Rev.A

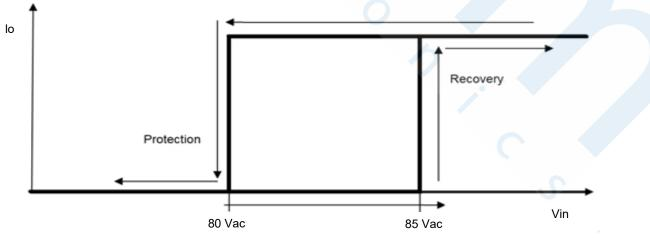
Total Harmonic Distortion



Protection Functions

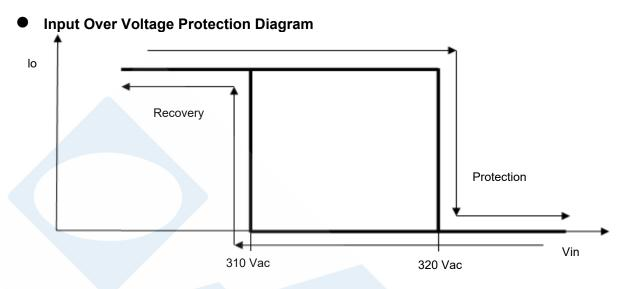
Ра	rameter	Min.	Тур.	Max.	Notes
Over Temper	ature Protection	Decreases o	output current,	returning to n	ormal after over temperature is removed.
Short Circuit I	Protection			•	when any output is short circuited. The output ndition is removed.
Over Voltage	Protection	Limits outpu	t voltage at no	load and in c	ase the normal voltage limit fails.
Input Under Voltage	Input Protection Voltage	70 Vac	80 Vac	90 Vac	Turn off the output when the input voltage falls below protection voltage.
Protection (IUVP)	Input Recovery Voltage	75 Vac	85 Vac	95 Vac	Auto Recovery. The driver will restart when the input voltage exceeds recovery voltage.
Input Over	Input Over Voltage Protection	310 Vac	320 Vac	330 Vac	Turn off the output when the input voltage exceeds protection voltage.
Voltage Protection (IOVP)	Input Over Voltage Recovery	300 Vac	310 Vac	320 Vac	Auto Recovery. The driver will restart when the input voltage falls below recovery voltage.
	Max. of Input Over Voltage			350 Vac	The driver can survive for 8 hours with a stable input voltage stress of 350Vac.

Input Under Voltage Protection Diagram



Rev.A

680W Programmable Driver with INV Digital Dimming

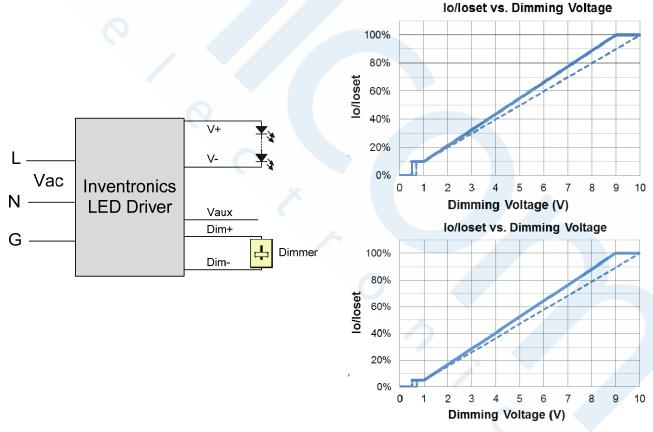


Dimming

• 0-10V Dimming

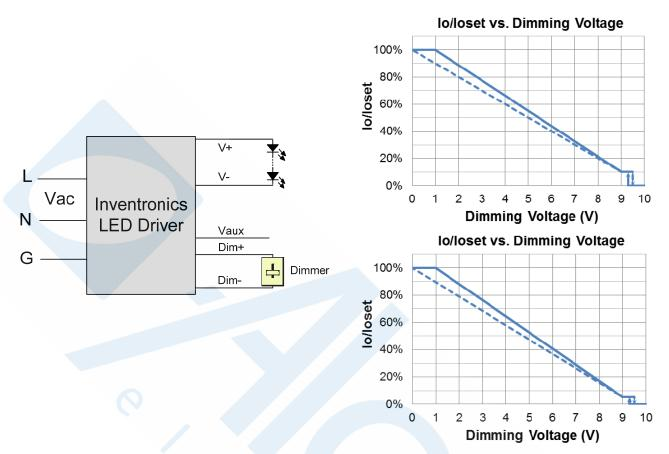
EUM-680SxxxMGS

The recommended implementation of the dimming control is provided below.



Implementation 1: Positive logic

EUM-680SxxxMGS



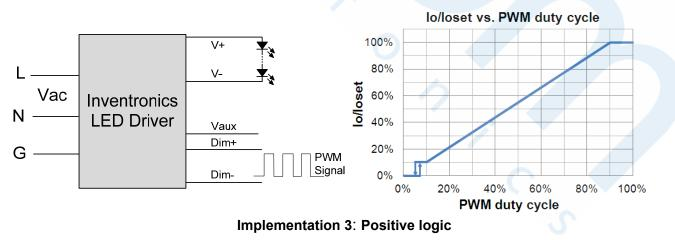
Implementation 2: Negative logic

Notes:

- 1. Do NOT connect Dim- to the output V- or V+, otherwise the driver will not work properly.
- 2. The dimmer can also be replaced by an active 0-10V voltage source signal or passive components like zener.
- 3. When 0-10V negative logic dimming mode and Dim+ is open, the driver will dim to off and be standby.

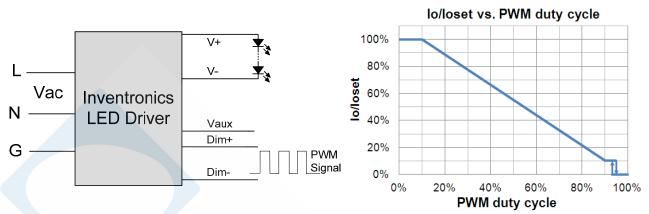
PWM Dimming

The recommended implementation of the dimming control is provided below.



EUM-680SxxxMGS

Rev.A



Implementation 4: Negative logic

Notes:

- 1. Do NOT connect Dim- to the output V- or V+, otherwise the driver will not work properly.
- 2. When PWM negative logic dimming mode and Dim+ is open, the driver will dim to off and be standby.

• Time Dimming

Time dimming control includes 3 kinds of modes, they are Self Adapting-Midnight, Self Adapting-Percentage and Traditional Timer.

- Self Adapting-Midnight: Automatically adjusts the dimming curve based on the on-time of past two days (if difference <15 minutes), assuming that the center point of the dimming curve is midnight local time.
- Self Adapting-Percentage: Automatically adjusts the on-time of each step by a constant percentage = (actual on-time for the past 2 days if difference <15 min) / (programmed on-time from the dimming curve).
- Traditional Timer: Follows the programmed timing curve after power on with no changes.

Output Lumen Compensation

Output Lumen Compensation (OLC) may be used to maintain constant light output over the life of the LEDs by driving them at a reduced current when new, then gradually increasing the drive current over time to counteract LED lumen degradation.

Minimum Dimming Level with 5% or 10% Selectable The minimum dimming level can be set as 5% or 10% by Inventronics Multi Programmer, 10% is default.

• Maximum Dimming Level with 9V or 10V Selectable

The maximum dimming level can be set as corresponding dimming voltage is 9V or 10V by Inventronics Multi Programmer,9V is default.

• Fade Time Adjustable

Soft-start time and dimming slope can be adjusted by Inventronics Multi Programmer to get customized fade time experience, disable mode is default.

• End Of Life

End-of-Life (EOL) is providing a visual notification to a user that the LED module has reached the end of manufacturer-specified life and that the replacement is recommended. Once active, an indication is given at each power-up of the driver, which the driver indicates this through a lower light output during the first 1 minute before normal operation is continued.

Digital Dimming

Inventronics Digital Dimming is a UART (Universal Asynchronous Receive Transmitter) based communication protocol. Please refer to <u>Inventronics Digital Dimming</u> file for details.

Specifications are subject to changes without notice.

14/17

Rev.A

680W Programmable Driver with INV Digital Dimming

Programming Connection Diagram

EUM-680SxxxMGS



	Vaux	Vaux
A	Programming	Dim+
Programmer	Return	Dim-



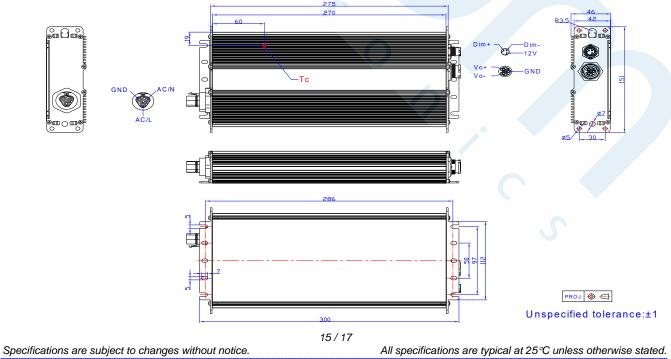


PC

Note: The driver does not need to be powered on during the programming process

Please refer to <u>PRG-MUL2</u> (Programmer) datasheet for details.

Mechanical Outline



EUM-680SxxxMGS

Rev.A

680W Programmable Driver with INV Digital Dimming

Note: This driver features UL Wet Location, IP67 panel mount connectors to streamline wiring in the field while still supporting stringent environmental conditions. The **mating** push-lock are not supplied by Inventronics. Please contact Wieland and Amphenol LTW or one of their suppliers for assistance sourcing the mating push-lock

Location	Series	Rating voltage/current	PN of connector on driver	PN of mating push-lock	
Vin	Wieland RST20i3	600V/5A	96.032.1055.7	96.031.0055.7 (Spring) or 96.031.4055.7 (Screw)	
VIII		600V/10A	96.032.5055.7		
Vo	ALTW X-Lok,C-Size	600V/10A	ABAB-CAQ03000091	CC-03BFMB-QL8APA	
VO		300V/20A	ABAB-CAQ03000100	CC-03BFMB-QL8APP	
Dim	ALTW X-Lok,A-Size	300V/5A	ABAB-AMQ03000091	AD-03BFFB-QL8AP0	
Dim	ALTW X-Lok,A-Size Waterproof Cap	/	CAP-WAAMQPC1	/	

RoHS Compliance

Our products comply with reference to RoHS Directive (EU) 2015/863 amending 2011/65/EU, calling for the elimination of lead and other hazardous substances from electronic products..

Specifications are subject to changes without notice.

16/17

EUM-680SxxxMGS Rev.A 680W Programmable Driver with INV Digital Dimming

Revision History

		notor	J		
	Change Date	Rev.	Description of Change		
			ltem	From	То
	2021-07-09	А	Datasheet Release	/	/



Singel 3 | B-2550 Kontich | Belgium | Tel. +32 (0)3 458 30 33 info@alcom.be | www.alcom.be Rivium 1e straat 52 | 2909 LE Capelle aan den IJssel | The Netherlands Tel. +31 (0)10 288 25 00 | info@alcom.nl | www.alcom.nl

Specifications are subject to changes without notice.

17/17