680W Programmable Driver with INV Digital Dimming

Features

- Ultra High Efficiency (Up to 96.0%)
- Full Power at Wide Output Current Range (Constant Power)

Rev.A

- Adjustable Output Current (AOC)with Programmability
- Isolated 0-10V/PWM/3-Timer-Modes Dimmable
- INV Digital Dimming, UART Based Communication Protocol
- Dim-to-Off with Standby Power ≤ 0.5 W
- Minimum Dimming Level with 5% or 10% Selectable
- Maximum Dimming Level with 9V or 10V Selectable
- Fade Time Adjustable
- Always-on Auxiliary Power: 12Vdc, 250mA
- Low inrush current
- Output Lumen Compensation
- End-of-Life Indicator
- Input Surge Protection: DM 6kV, CM 10kV
- All-Around Protection: IOVP,IUVP, OVP, SCP, OTP
- IP66 / IP67 and UL Dry / Damp / Wet Location
- TYPE HL, for use in a Class I, Division 2 hazardous (Classified) location
- 5 Years Warranty

Description

The *EUM-680SxxxMx* series is a 680W, constant-current, programmable and IP66/IP67 rated LED driver that operates from 90-305Vac input with excellent power factor. Created for many lighting applications including high mast, sports, UV-LED, aquaculture and horticulture, etc. It provides an auxiliary voltage and dim-to-off functionality for powering low voltage, wireless controls. The dimming control supports 0-10V dimming as well as two-way communication via Digital Dimming, a UART based communication protocol. The high efficiency of these drivers and compact metal case enables them to run cooler, significantly improving reliability and extending product life. To ensure trouble-free operation, protection is provided against input surge, input under voltage, input over voltage, short circuit, and over temperature.

Models										
Adjustable Output	Full-Power Current	Default Output	Input Voltage	Output Voltage	Max.	Typical Efficiency	Typical Power Factor		Model Number	
Current Range		Current	U U	Range	Power	(3)		220Vac	Model Number	
0.125-1.7A	1.25-1.7A	1.7 A	90~305Vac 127~300Vdc	200 ~ 544Vdc	680 W	95.5%	0.99	0.96	EUM-680S170Mx	
0.18-2.4A	1.8-2.4A	2.1 A	90~305Vac 127~300Vdc	141.5 ~ 378Vdc	680 W	94.5%	0.99	0.96	EUM-680S240Mx	
0.26-3.5A	2.6-3.5A	3.5 A	90~305Vac 127~300Vdc	97.1 ~ 262Vdc	680 W	95.0%	0.99	0.96	EUM-680S350Mx	
0.42-5.6A	4.2-5.6A	5.6 A	90~305Vac 127~300Vdc	60.7 ~ 163Vdc	680 W	94.5%	0.99	0.96	EUM-680S560Mx	
0.63-8.4A	6.3-8.4A	8.4 A	90~305Vac 127~300Vdc	40.4 ~ 108Vdc	680 W	95.0%	0.99	0.96	EUM-680S840Mx ⁽⁴⁾	
1.26-15.0A	12.6-15.0A	15.0 A	90~305Vac 127~300Vdc	22.6 ~ 54Vdc	680 W	95.5%	0.99	0.96	EUM-680S15AMx ⁽⁴⁾	

Notes: (1) Output current range with constant power at 680W.

(2) Certified input voltage range: UL, FCC, CB 100-277Vac; otherwise 100-240Vac



Singel 3 | B-2550 Kontich | Belgium | Tel. +32 (0)3 458 30 33 info@alcom.be | www.alcom.be Rivium 1e straat 52 | 2909 LE Capelle aan den IJssel | The Netherlands Tel. +31 (0)10 288 25 00 | info@alcom.nl | www.alcom.nl





Rev.A

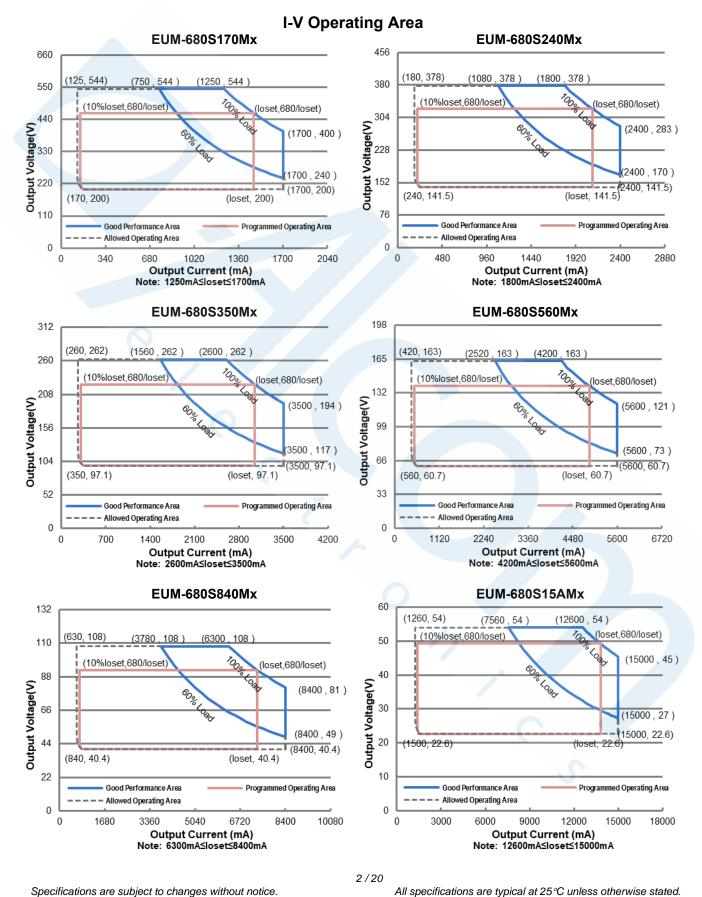
680W Programmable Driver with INV Digital Dimming

(3) Measured at 100% load and 220Vac input (see below "General Specifications" for details).

(4) SELV output

EUM-680SxxxMx

(5) x = G are UL Recognized, ENEC and CCC, etc. models; x = T are UL Class P models.



www.inventronics-co.com

Rev.A

EUM-680SxxxMx

680W Programmable Driver with INV Digital Dimming

Input Specifications

Parameter	Min.	Тур.	Max.	Notes
Input AC Voltage	90 Vac	-	305 Vac	
Input DC Voltage	127 Vdc	-	300 Vdc	
Input Frequency	47 Hz	-	63 Hz	
	-	-	0.75 MIU	UL8750; 277Vac/ 60Hz
Leakage Current			0.70 mA	IEC60598-1; 240Vac/ 60Hz,
	-	-	6.9 A	Measured at 100% load and 120 Vac input.
Input AC Current	-	-	3.6 A	Measured at 100% load and 220 Vac input.
Inrush Current(I ² t)	-	-	2.1 A ² s	At 220Vac input, 25°C cold start, duration=14.2 ms, 10%lpk-10%lpk. See Inrush Current Waveform for the details.
PF	0.90 -		-	At 100-277Vac, 50-60Hz, 60%-100% Load
THD	-	-	20%	(408 - 680W)
ТНО			10%	At 220-240Vac, 50-60Hz, 75%-100% Load (510 - 680W)

Output Specifications

Parameter	Min.	Тур.	Max.	Notes
Output Current Tolerance	-5%loset	-	5%loset	100% load
Output Current Setting(loset Range	6			
EUM-680S170Mx	125 mA	-	1700 mA	
EUM-680S240Mx	180 mA	-	2400 mA	
EUM-680S350Mx	260 mA	-	3500 mA	
EUM-680S560Mx	420 mA	*	5600 mA	
EUM-680S840Mx	630 mA	-	8400 mA	
EUM-680S15AMx	1260 mA	-	15000 mA	
Output Current Setting Range				
with Constant Power				
EUM-680S170Mx	1250 mA	-	1700 mA	
EUM-680S240Mx	1800 mA	-	2400 mA	
EUM-680S350Mx	2600 mA	-	3500 mA	
EUM-680S560Mx	4200 mA	-	5600 mA	
EUM-680S840Mx	6300 mA	-	8400 mA	
EUM-680S15AMx	12600 mA	-	15000 mA	
Total Output Current Ripple (pk-pk)	-	5%lomax	10%Iomax	100% load, 20 MHz BW
Output Current Ripple at < 200 Hz (pk-pk)	-	-	2%Iomax	70%-100% load
Startup Overshoot Current	-	-	10%Iomax	100% load

Rev.A

680W Programmable Driver with INV Digital Dimming

Output Specifications (Continued)

EUM-680SxxxMx

Parameter	Min.	Тур.	Max.	Notes
No Load Output Voltage				
EUM-680S170Mx	-	-	600 V	
EUM-680S240Mx	-	-	420 V	
EUM-680S350Mx	-	-	300 V	
EUM-680S560Mx	-	-	200 V	
EUM-680S840Mx	-	-	120 V	
EUM-680S15AMx	-	-	60 V	
Line Regulation	-	-	$\pm 0.5\%$	100% load
Load Regulation) -	-	±3.0%	
Turn-on Delay Time	-	-	0.5 s	Measured at 120-277Vac input, 60%-100% Load
Temperature Coefficient of loset	-	0.03%/°C	-	Case temperature = 0°C ~Tc max
12V Auxiliary Output Voltage	10.8 V	12 V	13.2 V	
12V Auxiliary Output Source Current	0 mA	-	250 mA	Return terminal is "Dim−"
12V Auxiliary Output Transient Peak Current@6W		-	500 mA	500mA peak for a maximum duration of 2.2 ms in a 6.0ms period during which time the average should not exceed 250mA.
12V Auxiliary Output Transient Peak Current@10W	-	-	850 mA	850mA peak for a maximum duration of 1.3 ms in a 5.2ms period during which time the average should not exceed 250mA.

General Specifications

Parameter	Min.	Тур.	Max.	Notes
Efficiency at 120 Vac input:	\sim			
EUM-680S170Mx				
lo= 1250 mA	92.0%	94.0%	-	
lo= 1700 mA	92.0%	94.0%	-	
EUM-680S240Mx				
lo= 1800 mA	90.5%	92.5%	-	
lo= 2400 mA	90.0%	92.0%	-	
EUM-680S350Mx				Massured at 100% load and standy state
lo= 2600 mA	90.0%	92.0%	-	Measured at 100% load and steady-state
lo= 3500 mA	90.5%	92.5%	-	temperature in 25°C ambient;
EUM-680S560Mx				(Efficiency will be about 2.0% lower if
lo= 4200 mA	90.0%	92.0%	-	measured immediately after startup.)
lo= 5600 mA	90.0%	92.0%		
EUM-680S840Mx				
lo= 6300 mA	90.5%	92.5%	-	
lo= 8400 mA	90.5%	92.5%	-	
EUM-680S15AMx				
lo= 12600 mA	92.0%	94.0%	-	
lo= 15000 mA	92.0%	94.0%	-	

EUM-680SxxxMx

Rev.A

General Specifications (Continued)

Parameter	Min.	Тур.	Max.	Notes			
Efficiency at 220 Vac input:							
EUM-680S170Mx lo= 1250 mA	02 50/	95.5%					
lo= 1250 mA	93.5% 93.5%	95.5% 95.5%	-				
EUM-680S240Mx	93.370	95.570	-				
lo= 1800 mA	92.5%	94.5%	-				
lo= 2400 mA	92.5%	94.5%	-				
EUM-680S350Mx				Measured at 100% load and steady-state			
lo= 2600 mA	92.5%	94.5%	-	temperature in 25°C ambient;			
lo= 3500 mA	93.0%	95.0%	-	(Efficiency will be about 2.0% lower if			
EUM-680S560Mx	00.5%	04.50/		measured immediately after startup.)			
lo= 4200 mA	92.5%	94.5%	-				
lo= 5600 mA EUM-680S840Mx	92.5%	94.5%	-				
Io= 6300 mA	93.0%	95.0%	_				
lo= 8400 mA	93.0%	95.0%	_				
EUM-680S15AMx	00.070	00.070					
lo= 12600 mA	93.5%	95.5%	-				
lo= 15000 mA	93.5%	95.5%	-				
Efficiency at 277 Vac input:							
EUM-680S170Mx							
lo= 1250 mA	93.5%	95.5%	-				
lo= 1700 mA	93.5%	95.5%	-				
EUM-680S240Mx	02.00/	05.00/					
lo= 1800 mA	93.0%	95.0%	-				
Io= 2400 mA EUM-680S350Mx	93.0%	95.0%	-				
lo= 2600 mA	93.0%	95.0%	_	Measured at 100% load and steady-state			
lo= 2000 mA	93.5%	95.5%	_	temperature in 25°C ambient;			
EUM-680S560Mx	00.070	00.070		(Efficiency will be about 2.0% lower if			
lo= 4200 mA	93.0%	95.0%	-	measured immediately after startup.)			
lo= 5600 mA	93.0%	95.0%	-				
EUM-680S840Mx							
lo= 6300 mA	93.0%	95.0%	-				
Io= 8400 mA	93.0%	95.0%	-				
EUM-680S15AMx	04.00/	00.00/					
lo= 12600 mA	94.0% 94.0%	96.0%	-				
lo= 15000 mA	94.0%	96.0%	-				
Standby Power	-	-	0.5 W	Measured at 230Vac/50Hz; Dimming off			
		201,000		Measured at 220Vac input, 80%Load and			
MTBF	-	Hours	-	25°C ambient temperature (MIL-HDBK-			
				217F)			
		107,000		Measured at 220Vac input, 80%Load and			
L ifatima	-	Hours	-	70°C case temperature; See lifetime vs. Tc			
Lifetime		67,000		curve for the details Measured at 220Vac input, 100%Load and			
	-	Hours	-	40°C ambient temperature			
Operating Case Temperature		Tiours					
for Safety Tc_s	-40°C	-	+90°C				
Operating Case Temperature	1000			Case temperature for 5 years warranty			
for Warranty Tc_w	-40°C	-	+80°C	Humidity: 10%RH to 95%RH			
Storage Temperature	-40°C	-	+85°C	Humidity: 5%RH to 100%RH			
Dimensions			I	With mounting ear			
Inches (L × W × H)	<u>م</u>	84 × 5.31 × 1.8	81	10.83 × 5.31 × 1.81			
				275 ×135 × 46			
Millimeters (L × W × H)		250 × 135 x 4r		Z/3 ^ 33 X 40			
Millimeters (L × W × H) Net Weight		250 × 135 x 46 3079 g	-	275 * 135 X 40			

EUM-680SxxxMx

Rev.A

Dimming Specifications

P	arameter	Min.	Тур.	Max.	Notes
Absolute Ma the Vdim (+)	aximum Voltage on) Pin	-20 V	-	20 V	
Source Curr	rent on Vdim (+)Pin	200 uA	300 uA	450 uA	Vdim(+) = 0 V
Dimming Output Range with	EUM-680S170Mx EUM-680S240Mx EUM-680S350Mx EUM-680S560Mx EUM-680S840Mx EUM-680S15AMx	10%loset	-	loset	$\begin{array}{l} 1250 \text{ mA} \leqslant \text{loset} \leqslant 1700 \text{ mA} \\ 1800 \text{ mA} \leqslant \text{loset} \leqslant 2400 \text{ mA} \\ 2600 \text{ mA} \leqslant \text{loset} \leqslant 3500 \text{ mA} \\ 4200 \text{ mA} \leqslant \text{loset} \leqslant 5600 \text{ mA} \\ 6300 \text{ mA} \leqslant \text{loset} \leqslant 8400 \text{ mA} \\ 12600 \text{ mA} \leqslant \text{loset} \leqslant 15000 \text{ mA} \end{array}$
10%-100% (Default)	EUM-680S170Mx EUM-680S240Mx EUM-680S350Mx EUM-680S560Mx EUM-680S840Mx EUM-680S15AMx	125 mA 180 mA 260 mA 420 mA 630 mA 1260 mA	-	loset	$\begin{array}{l} 125 \text{ mA} \leqslant \text{loset} < 1250 \text{ mA} \\ 180 \text{ mA} \leqslant \text{loset} < 1800 \text{ mA} \\ 260 \text{ mA} \leqslant \text{loset} < 2600 \text{ mA} \\ 420 \text{ mA} \leqslant \text{loset} < 4200 \text{ mA} \\ 630 \text{ mA} \leqslant \text{loset} < 6300 \text{ mA} \\ 1260 \text{ mA} \leqslant \text{loset} < 12600 \text{ mA} \end{array}$
Dimming Output		5%loset	-	loset	1250 mA ≤ loset ≤ 1700 mA 1800 mA ≤ loset ≤ 2400 mA 2600 mA ≤ loset ≤ 3500 mA 4200 mA ≤ loset ≤ 5600 mA 6300 mA ≤ loset ≤ 8400 mA 12600 mA ≤ loset ≤ 15000 mA
Range with 5%-100% (Settable)	EUM-680S170Mx EUM-680S240Mx EUM-680S350Mx EUM-680S560Mx EUM-680S840Mx EUM-680S15AMx	63 mA 90 mA 130 mA 210 mA 315 mA 630 mA	-	loset	$125 \text{ mA} \le \text{loset} < 1250 \text{ mA}$ $180 \text{ mA} \le \text{loset} < 1800 \text{ mA}$ $260 \text{ mA} \le \text{loset} < 2600 \text{ mA}$ $420 \text{ mA} \le \text{loset} < 4200 \text{ mA}$ $630 \text{ mA} \le \text{loset} < 6300 \text{ mA}$ $1260 \text{ mA} \le \text{loset} < 12600 \text{ mA}$
Recommend Range	ded Dimming Input	0 V	-	10 V	
Dim off Volta	age	0.35 V	0.5 V	0.65 V	
Dim on Volta	age	0.55 V	0.7 V	0.85 V	 Default 0-10V dimming mode.
Hysteresis		-	0.2 V	-	
PWM_in Hig	gh Level	3 V	-	10 V	
PWM_in Lo	w Level	-0.3 V	-	0.6 V	
PWM_in Fre	equency Range	200 Hz	-	3 KHz	
PWM_in Duty Cycle		1%	-	99%	
PWM Dimming off (Positive Logic)		3%	5%	8%	Dimming mode set to PWM in PC interface.
PWM Dimming on (Positive Logic)		5%	7%	10%	
PWM Dimming off (Negative		92%	95%	97%	
Logic) PWM Dimm Logic)	ing on (Negative	90%	93%	95%	
Hysteresis		-	2%	-	5

EUM-680SxxxMx

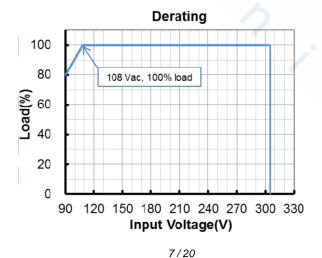
Rev.A

Safety & EMC Compliance

Safety Category	Standard				
UL/CUL	UL8750,CAN/CSA-C22.2 No. 250.13				
ENEC & CE	EN 61347-1, EN 61347-2-13				
СВ	IEC 61347-1, IEC 61347-2-13				
CCC	GB 19510.1, GB 19510.14				
NOM	NOM-058-SCFI				
EMI Standards	Notes				
EN 55015/GB 17743 ⁽¹⁾	Conducted emission Test & Radiated emission Test				
EN 61000-3-2/GB 17625.1	Harmonic current emissions				
EN 61000-3-3	Voltage fluctuations & flicker				
	ANSI C63.4 Class B				
FCC Part 15 ⁽¹⁾	This device complies with Part 15 of the FCC Rules. Operation is subject to the following two conditions: [1] this device may not cause harmful interference, and [2] this device must accept any interference received, including interference that may cause undesired Operation.				
EMS Standards	Notes				
EN 61000-4-2	Electrostatic Discharge (ESD): 8 kV air discharge, 4 kV contact discharge				
EN 61000-4-3	Radio-Frequency Electromagnetic Field Susceptibility Test-RS				
EN 61000-4-4	Electrical Fast Transient / Burst-EFT				
EN 61000-4-5	Surge Immunity Test: AC Power Line: Differential Mode 6 kV, Common Mode 10 kV				
EN 61000-4-6	Conducted Radio Frequency Disturbances Test-CS				
EN 61000-4-8	Power Frequency Magnetic Field Test				
EN 61000-4-11	Voltage Dips				
EN 61547	Electromagnetic Immunity Requirements Applies To Lighting Equipment				

Note: (1) This LED driver meets the EMI specifications above, but EMI performance of a luminaire that contains it depends also on the other devices connected to the driver and on the fixture itself.

Derating



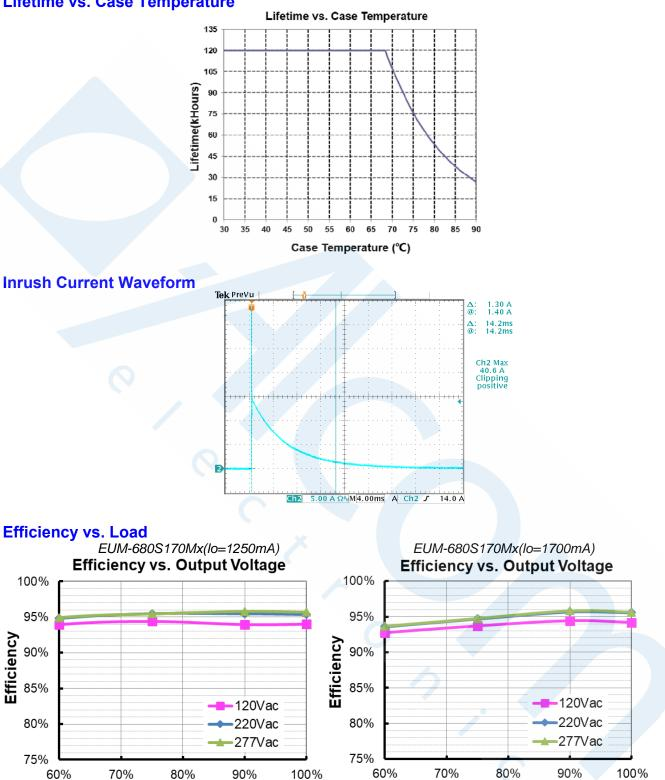
Specifications are subject to changes without notice.

Rev.A

680W Programmable Driver with INV Digital Dimming

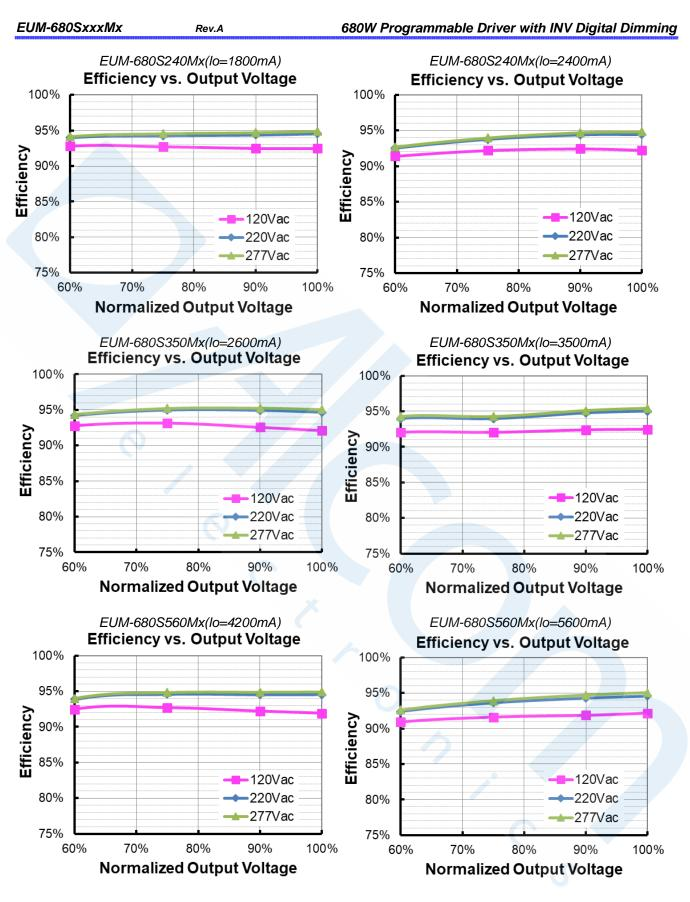
Lifetime vs. Case Temperature

EUM-680SxxxMx

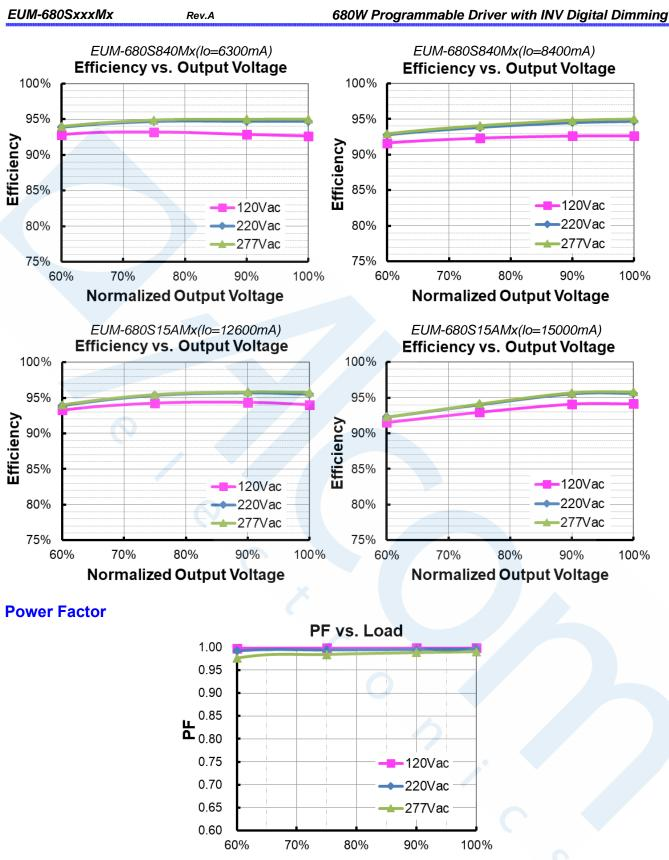


Normalized Output Voltage

Normalized Output Voltage



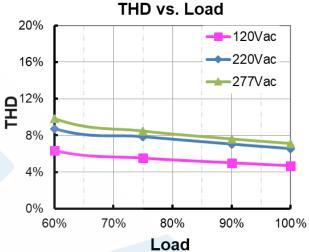
9/20





Rev.A

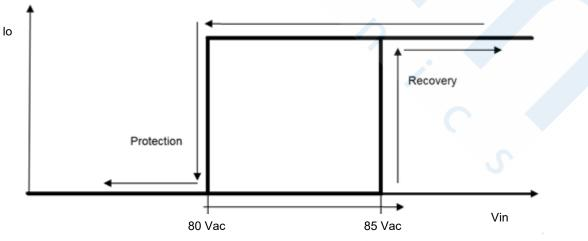
Total Harmonic Distortion



Protection Functions

Pa	rameter	Min.	Тур.	Max.	Notes			
Over Temper	ature Protection	Decreases output current, returning to normal after over temperature is removed.						
Short Circuit Protection		Auto Recovery. No damage will occur when any output is short circuited. The output shall return to normal when the fault condition is removed.						
Over Voltage Protection		Limits output	t voltage at no	load and in c	ase the normal voltage limit fails.			
Input Under Voltage	Input Protection Voltage	70 Vac	; 80 Vac 90		Turn off the output when the input voltage falls below protection voltage.			
Protection (IUVP)	Input Recovery Voltage	75 Vac	85 Vac	95 Vac	Auto Recovery. The driver will restart when the input voltage exceeds recovery voltage.			
Input Over	Input Over Voltage Protection	310 Vac	320 Vac	330 Vac	Turn off the output when the input voltage exceeds protection voltage.			
Voltage Protection (IOVP)	Input Over Voltage Recovery	300 Vac	310 Vac	320 Vac	Auto Recovery. The driver will restart when the input voltage falls below recovery voltage.			
	Max. of Input Over Voltage	-	- /	350 Vac	The driver can survive for 8 hours with a stable input voltage stress of 350Vac.			

Input Under Voltage Protection Diagram

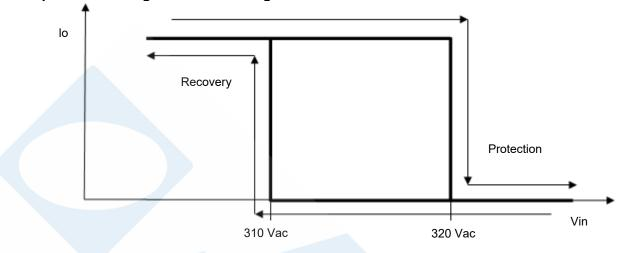


Tel: 86-571-56565800

Rev.A

680W Programmable Driver with INV Digital Dimming

Input Over Voltage Protection Diagram

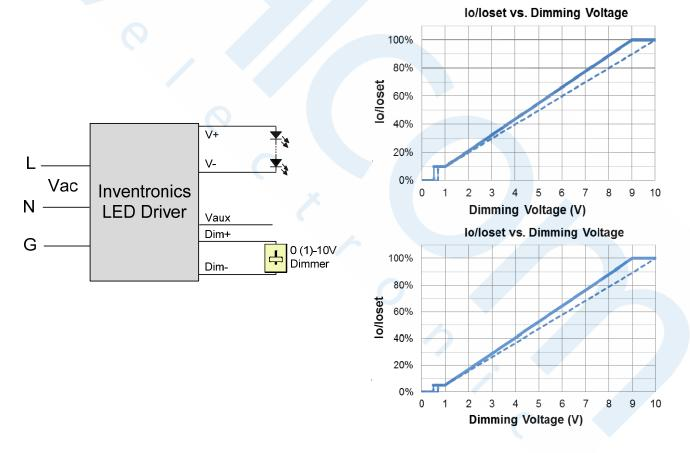


Dimming

EUM-680SxxxMx

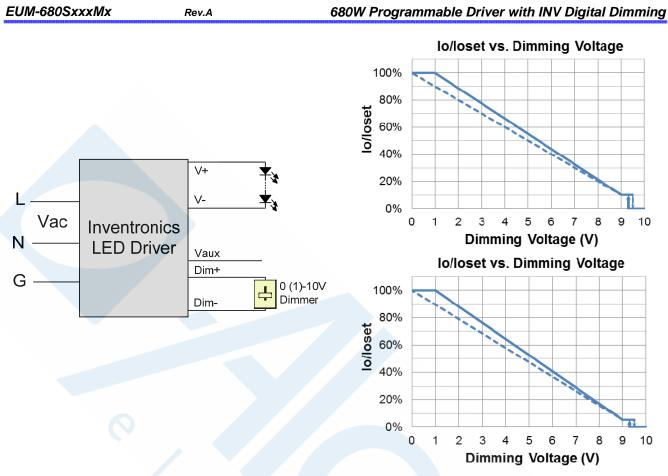
• 0-10V Dimming

The recommended implementation of the dimming control is provided below.



Implementation 1: Positive logic

Tel: 86-571-56565800



Implementation 2: Negative logic

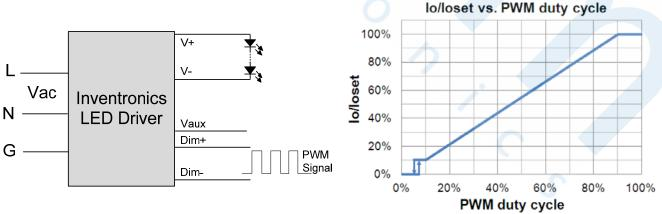
Notes:

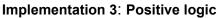
- Do NOT connect Dim- to the output V- or V+, otherwise the driver will not work properly. 1.
- The dimmer can also be replaced by an active 0-10V voltage source signal or passive components like 2. zener.
- When 0-10V negative logic dimming mode and Dim+ is open, the driver will dim to off and be standby. 3.

PWM Dimming

www.inventronics-co.com

The recommended implementation of the dimming control is provided below.





Fax: 86-571-86601139

sales@inventronics-co.com

EUM-680SxxxMx		Rev.A	68	80W Programmable Driver with INV Digital Dimming					
L		V+ V-	Ĩ ¥ ¥	100% 80%	lo/lose	et vs. P	WM duty	y cycle	
Vac N ——	Inventronics LED Driver	Vaux	- •	60% 40%					
G		Dim+ Dim-	 PWM Signal	20%					<u>f</u> l
				0%	20% F	40% WM du	60% ty cycle	80%	100%

Implementation 4: Negative logic

Notes:

- 1. Do NOT connect Dim- to the output V- or V+, otherwise the driver will not work properly.
- 2. When PWM negative logic dimming mode and Dim+ is open, the driver will dim to off and be standby.

• Time Dimming

Time dimming control includes 3 kinds of modes, they are Self Adapting-Midnight, Self Adapting-Percentage and Traditional Timer.

- Self Adapting-Midnight: Automatically adjusts the dimming curve based on the on-time of past two days (if difference <15 minutes), assuming that the center point of the dimming curve is midnight local time.
- Self Adapting-Percentage: Automatically adjusts the on-time of each step by a constant percentage = (actual on-time for the past 2 days if difference <15 min) / (programmed on-time from the dimming curve).
- Traditional Timer: Follows the programmed timing curve after power on with no changes.

Output Lumen Compensation

Output Lumen Compensation (OLC) may be used to maintain constant light output over the life of the LEDs by driving them at a reduced current when new, then gradually increasing the drive current over time to counteract LED lumen degradation.

Minimum Dimming Level with 5% or 10% Selectable
 The minimum dimming level can be set as 5% or 10% by Inventronics Multi Programmer, 10% is default.

Maximum Dimming Level with 9V or 10V Selectable

The maximum dimming level can be set as corresponding dimming voltage is 9V or 10V by Inventronics Multi Programmer,9V is default.

• Fade Time Adjustable

Soft-start time and dimming slope can be adjusted by Inventronics Multi Programmer to get customized fade time experience, disable mode is default.

End Of Life

End-of-Life (EOL) is providing a visual notification to a user that the LED module has reached the end of manufacturer-specified life and that the replacement is recommended. Once active, an indication is given at each power-up of the driver, which the driver indicates this through a lower light output during the first 1 minute before normal operation is continued.

• Digital Dimming

Specifications are subject to changes without notice.

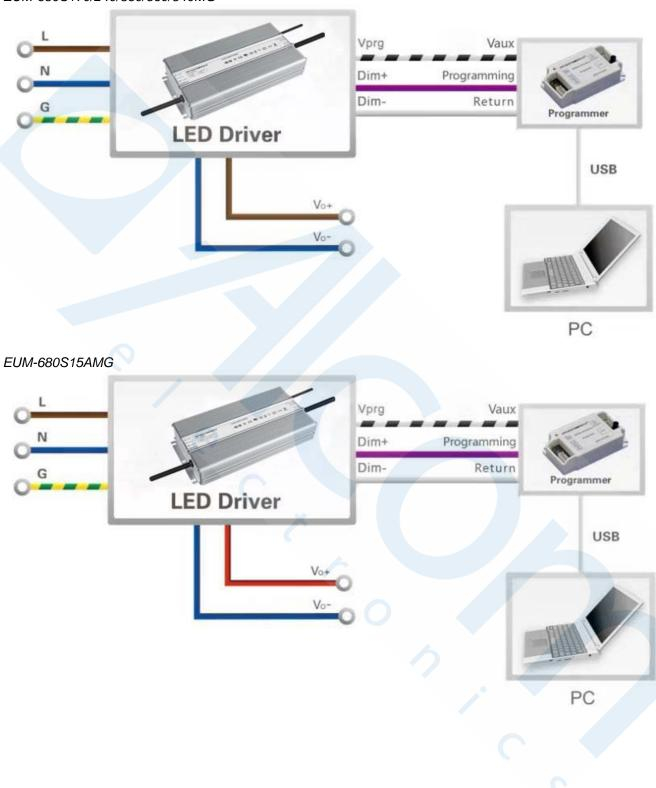
Inventronics Digital Dimming is a UART (Universal Asynchronous Receive Transmitter) based communication protocol. Please refer to <u>Inventronics Digital Dimming</u> file for details

Rev.A

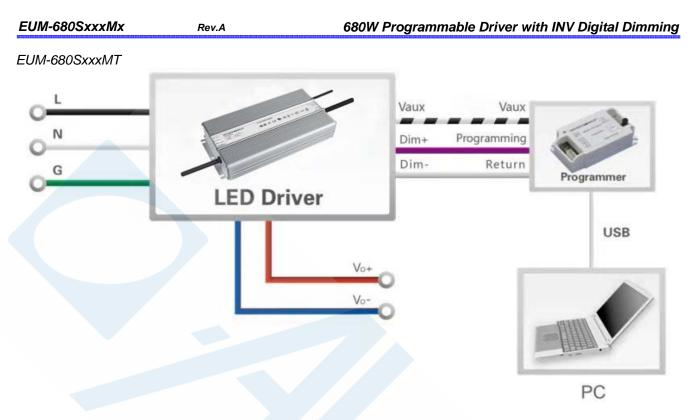
680W Programmable Driver with INV Digital Dimming

Programming Connection Diagram EUM-680S170/240/350/560/840MG

EUM-680SxxxMx



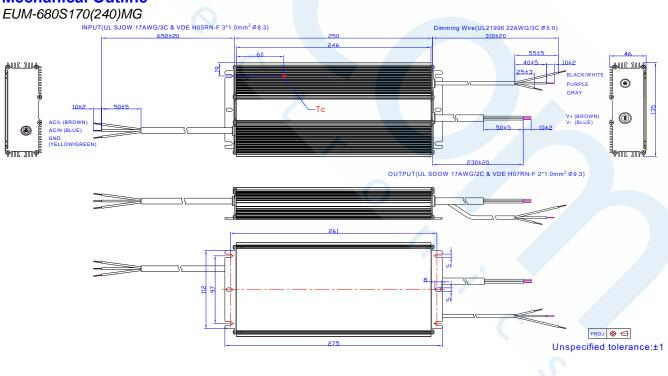
15/20



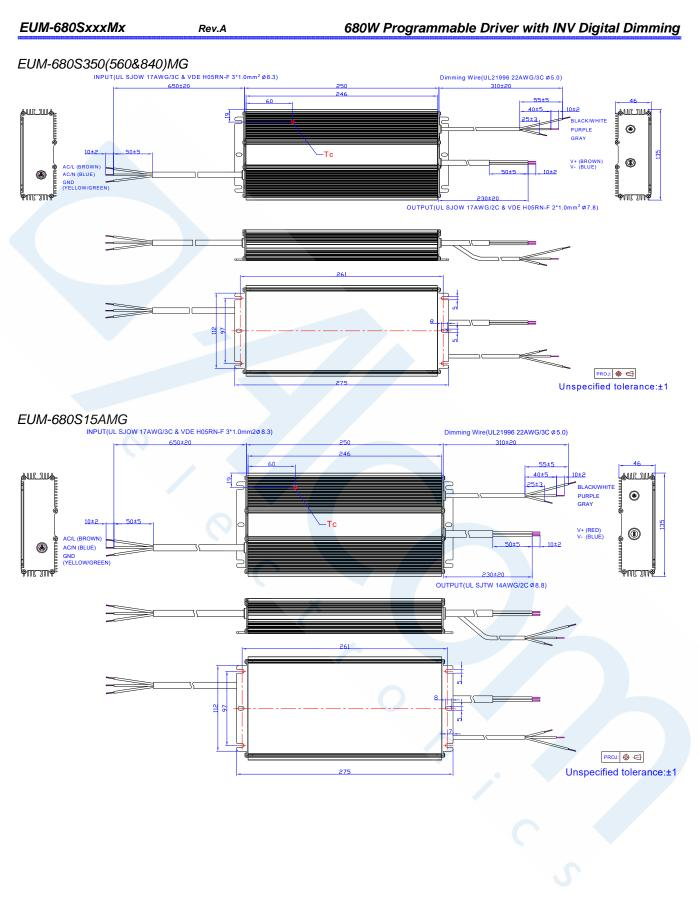
Note: The driver does not need to be powered on during the programming process.

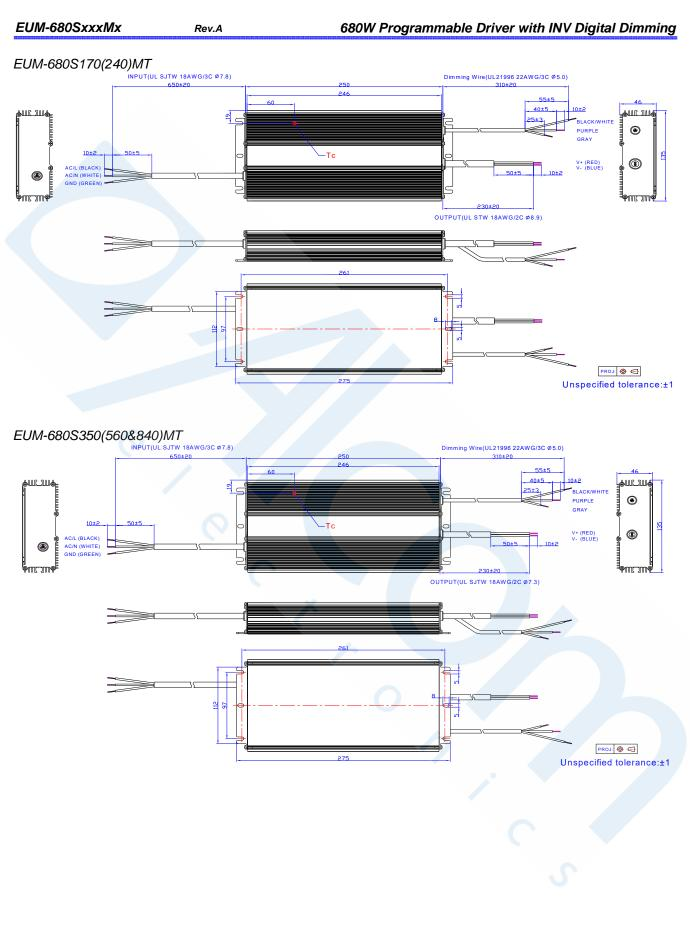
Please refer to <u>PRG-MUL2</u> (Programmer) datasheet for details.

Mechanical Outline

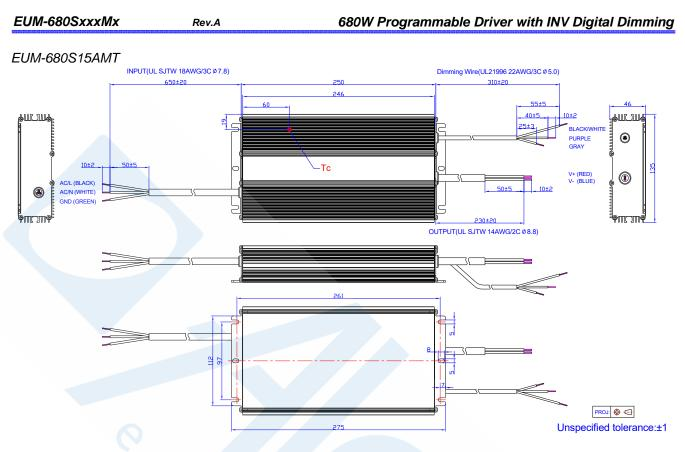


16/20





18/20



RoHS Compliance

Our products comply with reference to RoHS Directive (EU) 2015/863 amending 2011/65/EU, calling for the elimination of lead and other hazardous substances from electronic products..

19/20

EUM-680SxxxMx 680W Programmable Driver with INV Digital Dimming Rev.A

Revision History

Change	Rev.	Description of Change						
Date	Nev.	Item	То					
2021-07-02	А	Datasheet Release						



Singel 3 | B-2550 Kontich | Belgium | Tel. +32 (0)3 458 30 33 info@alcom.be | www.alcom.be Rivium 1e straat 52 | 2909 LE Capelle aan den IJssel | The Netherlands Tel. +31 (0)10 288 25 00 | info@alcom nl | www.alcom nl

20/20

Tel: 86-571-56565800